

BROOME COUNTY, NEW YORK

December 31, 2023



Products of Our Audit

- > Financial statements
- Single audit
- ➤ Auditor communications letter
- ➤ Management letter
- > Willow Point Nursing Home financial statements
- > Other reports and certifications





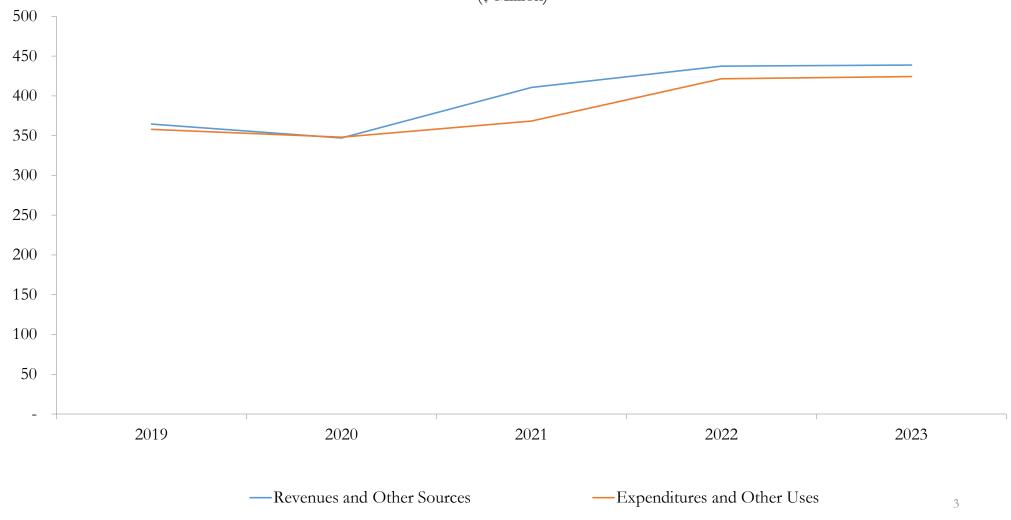
FINANCIAL STATEMENT UPDATE

December 31, 2023

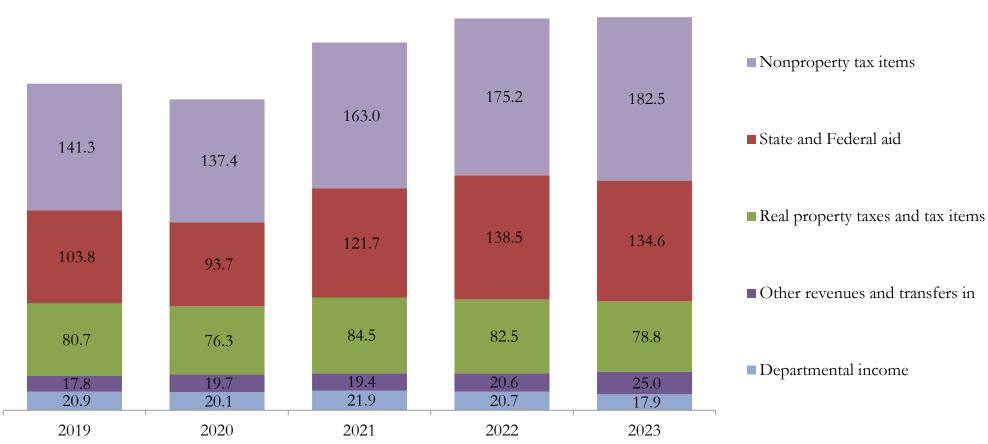
Comparative data source: New York State Office of the State Comptroller



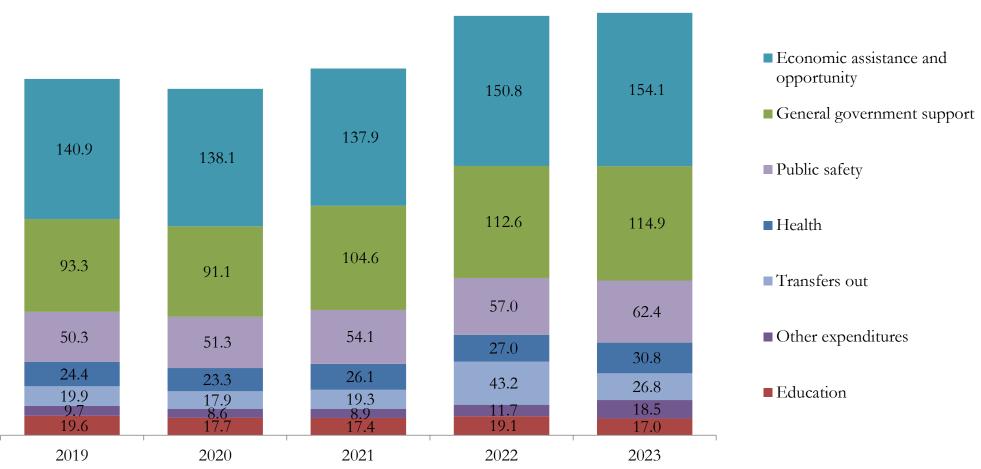
Broome County
General Fund – Revenues and Other Sources vs. Expenditures and Other Uses
(\$ Million)



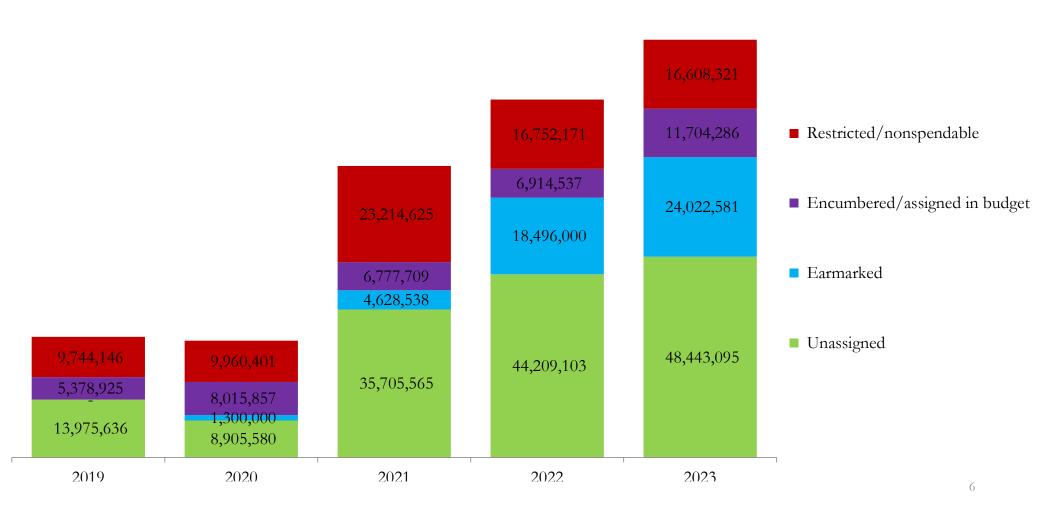
Broome County
General Fund – Revenues and Other Sources (\$ Millions)



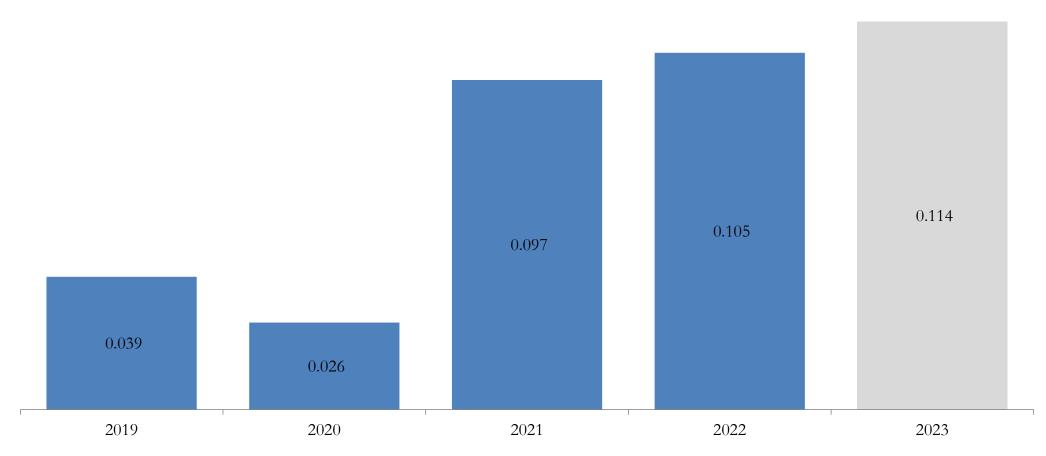
Broome County
General Fund – Expenditures and Other Uses (\$ Millions)



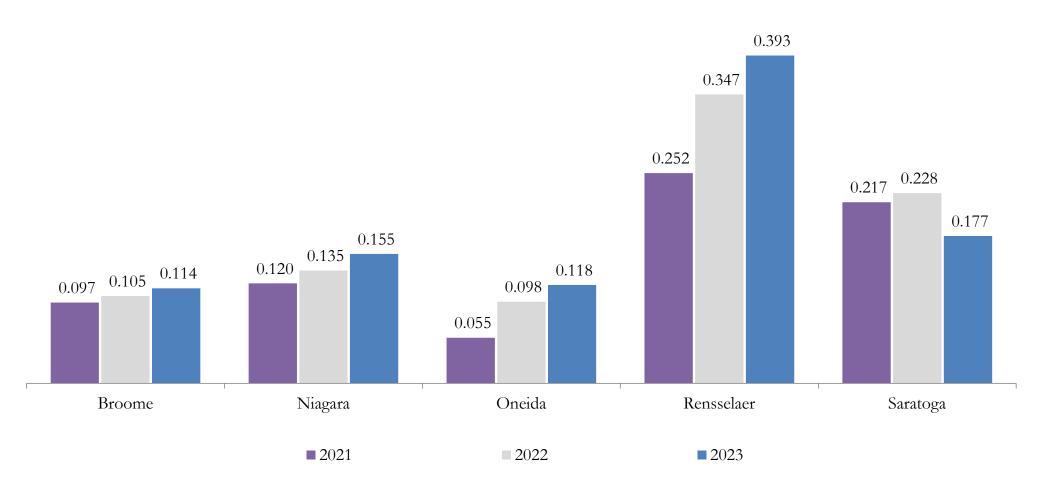
Fund Balance Trend - General Fund (\$)



Broome County Unassigned General Fund Balance to Total General Fund Expenditures and Transfers Out Ratio



Unassigned General Fund Balance to Total General Fund Expenditures and Transfers Out Ratio



- > Department of Transportation
- ➤ Willow Point Nursing Home
- ➤ Solid Waste Management
- > Aviation
- ➤ Nonmajor Business-Type activities



Business-Type Activities (as of December 31, 2023)

	Department of Γransportation		Willow Point Nursing Home		Solid Waste Management	 Aviation
Current assets	\$ 9,787,477	\$	12,328,967	\$	30,577,386	\$ 9,114,829
Restricted assets	-		429,224		3,770	294,717
Noncurrent assets	23,140,432		4,667,023		53,745,293	50,981,268
Deferred outflows	 4,336,925		8,128,117		878,564	 888,439
Total assets and deferred outflows	\$ 37,264,834	\$	25,553,331	\$	85,205,013	\$ 61,279,253
Current liabilities	\$ 705,334	\$	9,533,565	\$	1,795,278	\$ 3,685,915
BANs payable	785,398		1,159,274		12,569,093	5,409,954
Long-term debt	1,197,990		1,407,343		15,791,642	2,215,300
Pension	4,229,317		6,436,436		848,766	780,178
OPEB obligation	5,856,623		14,637,715		1,405,492	1,251,334
Other long-term liabilities	1,877,078		2,285,541		13,960,343	257,595
Deferred inflows	4,311,626		15,889,315		1,570,879	2,909,049
Total liabilities and deferred inflows	18,963,366		51,349,189		47,941,493	16,509,325
Net position	\$ 18,301,468	\$	(25,795,858)	\$	37,263,520	\$ 44,769,928

Business-Type Activities (as of December 31, 2023)

	Department of			Willow Point Nursing		Solid Waste		
	Tr	Transportation		Home		Vaste Ianagement		Aviation
Current assets	\$	9,787,477	\$	12,328,967	\$	30,577,386	\$	9,114,829
Restricted assets		-		429,224		3, 770		294,717
Noncurrent assets		23,140,432		4,667,023		53,745,293		50,981,268
Deferred outflows		4,336,925		8,128,117		878,564		888,439
Total assets and deferred outflows	\$	37,264,834	\$	25,553,331	\$	85,205,013	\$	61,279,253
Current liabilities	\$	705,334	\$	9,533,565	\$	1,795,278	\$	3,685,915
BANs payable		785,398		1,159,274		12,569,093		5,409,954
Long-term debt		1,197,990		1,407,343		15,791,642		2,215,300
Pension		4,229,317		6,436,436		848,766		780,178
OPEB obligation		5,856,623		14,637,715		1,405,492		1,251,334
Other long-term liabilities		1,877,078		2,285,541		13,960,343		257,595
Deferred inflows		4,311,626		15,889,315		1,570,879		2,909,049
Total liabilities and deferred inflows		18,963,366	_	51,349,189		47,941,493	_	16,509,325
Net position	\$	18,301,468	\$	(25,795,858)	\$	37,263,520	\$	44,769,928

Business-Type Activities (as of December 31, 2023)

		Department of ansportation	V	Willow Point Nursing Home	Solid Waste Management			Aviation
Current assets	\$	9,787,477	\$	12,328,967	\$	30,577,386	\$	9,114,829
Restricted assets				429,224		3,770		294,717
Total assets and deferred outflows	\$	9,787,477	\$	12,758,191	\$	30,581,156	\$	9,409,546
Current liabilities	\$	705,334	\$	9,533,565	\$	1,795,278	\$	3,685,915
BANs payable		785,398		1,159,274		12,569,093		5,409,954
Total liabilities and deferred inflows		1,490,732		10,692,839		14,364,371		9,095,869
Estimated "fund balance"	<u>\$</u>	8,296,745	<u>\$</u>	2,065,352	\$	16,216,785	\$	313,677

	Department of Transportation										
		2019		2020		2021		2022		2023	
Current assets	\$	4,793,994	\$	5,921,166	\$	5,014,610	\$	8,255,470	\$	9,787,477	
Restricted assets		5,042,212		208,217		1,472,520				-	
Total assets	\$	9,836,206	\$	6,129,383	\$	6,487,130	\$	8,255,470	\$	9,787,477	
Current liabilities	\$	5,884,162	\$	524,288	\$	563,494	\$	758,339	\$	705,334	
BANs payable		1,279,041		873,869		980,299		1,230,535		785,398	
Total liabilities		7,163,203		1,398,157		1,543,793		1,988,874		1,490,732	
Estimated "fund balance"	\$	2,673,003	\$	4,731,226	\$	4,943,337	\$	6,266,596	\$	8,296,745	

	Willow Point Nursing Home										
		2019		2020		2021		2022		2023	
Current assets	\$	10,004,420	\$	11,383,137	\$	7,177,789	\$	3,853,740	\$	12,328,967	
Restricted assets		1,979,181		2,149,639		1,061,328		2,659,611		429,224	
Total assets	\$	11,983,601	\$	13,532,776	\$	8,239,117	\$	6,513,351	\$	12,758,191	
Current liabilities	\$	3,377,618	\$	8,280,905	\$	10,194,322	\$	4,137,065	\$	9,533,565	
BANs payable		2,293,657		1,587,951		2,533,520		3,655,394		1,159,274	
Total liabilities		5,671,275		9,868,856		12,727,842		7,792,459		10,692,839	
Estimated "fund balance"	\$	6,312,326	\$	3,663,920	\$	(4,488,725)	\$	(1,279,108)	\$	2,065,352	

	Solid Waste Management										
		2019		2020		2021		2022		2023	
Current assets	\$	20,721,195	\$	21,186,208	\$	25,012,961	\$	24,393,113	\$	30,577,386	
Restricted assets		2,170,512		2,547,391		7,145,159				3,770	
Total assets	\$	22,891,707	\$	23,733,599	\$	32,158,120	\$	24,393,113	\$	30,581,156	
Current liabilities	\$	1,524,438	\$	815,237	\$	668,167	\$	1,328,182	\$	1,795,278	
BANs payable		14,560,990		8,309,434		12,513,848		11,247,952		12,569,093	
Total liabilities		16,085,428		9,124,671		13,182,015		12,576,134		14,364,371	
Estimated "fund balance"	\$	6,806,279	\$	14,608,928	\$	18,976,105	\$	11,816,979	\$	16,216,785	

	Aviation										
		2019		2020		2021		2022		2023	
Current assets	\$	1,112,742	\$	518,954	\$	1,193,274	\$	3,950,397	\$	9,114,829	
Restricted assets		2,824,247		1,638,776		1,000,536		744,958		294,717	
Total assets	<u>\$</u>	3,936,989	\$	2,157,730	\$	2,193,810	\$	4,695,355	\$	9,409,546	
Current liabilities	\$	854,764	\$	756,333	\$	599,876	\$	1,238,894	\$	3,685,915	
BANs payable		2,946,756		1,644,602		1,500,253		3,514,207		5,409,954	
Total liabilities		3,801,520		2,400,935		2,100,129	-	4,753,101		9,095,869	
Estimated "fund balance"	<u>\$</u>	135,469	\$	(243,205)	\$	93,681	\$	(57,746)	\$	313,677	





Luke R. Malecki, CPA Partner lmalecki@dm-llp.com

Drescher & Malecki LLP

Certified Public Accountants 2721 Transit Rd, Suite 111 Elma, NY 14059 Tel. +1 716/565.2299 Ext. 05 Fax +1 716/308.5178



Kyle Patronik, CPA Manager kpatronik@dm-llp.com

Drescher & Malecki LLP

Certified Public Accountants 2721 Transit Rd, Suite 111 Elma, NY 14059 Tel. +1 716/565.2299 Ext. 24 Fax +1 716/308.5178