APPENDIX G

Table of Contents: APPENDIX G

A	PPENDIX G	1
P	ROFILE OF COMMUNITY RESOURCES	5
	G 1. Profile of Community Resources, Broome County, 2013	5
S	TEERING COMMITTEE MEMBERS	15
	G 2. Community Health Assessment 2013-2017 Steering Committee Members	15
Α	CCESS TO CARE	17
	G 3. Our Lady of Lourdes Memorial Hospital, Percent Hospital Discharges by Zip Code, 2008-2009	17
	G 4. Wilson Medical Center, Percent Hospital Discharges by Zip Code, 2008-2009	18
	G 5. Binghamton General Hospital, Percent Hospital Discharges by Zip Code, 2008-2009	19
	G 6. Primary Care Sites, Broome County	20
	G 7. Location of Primary Care Centers in Broome County, New York, 2009	23
	G 8. Ambulance Services, Broome County	24
	G 9. Broome County Basic Life Support Non-Transporting EMS Agencies	25
	G 10. Location of Hospitals and EMS Squads in Broome County, New York, 2009	26
	G 11. Number of Physicians Practicing in Broome County by Primary Specialty as Listed by the Broo County Medical Society, 2013	
	G 12. Health Professionals in Broome County, 2013	28
	G 13. Allied Health Professionals in Broome County, 2013	29
	G 14. Health Workforce Sector Employment in Broome County, 2013	29
	G 15. Broome County Long Term Care Facilities and Services	30
	G 16. Services Provided by Broome County Office for Aging	31
	G 17. Apartment Options for Seniors and Those with Disabilities	33
	G 18. Location of Nursing Homes and Senior Centers in Broome County, New York, 2009	35
Н	EALTH INSURANCE COVERAGE	36
	G 19. Health Insurance Coverage Status, Broome County, NY, 2009-2011	36
	G 20. Health Insurance among Adults [Age-Adjusted], Broome County, NYS, 2009	37
	G 21. Health Insurance among Adults, Broome County, NY, 2008-2009	38
	G 22. Health Insurance among Adults Aged 18-64, Broome County, NY, 2008-2009	38
	G 23. No Health Insurance among Adults, Broome County, NY, 2008-2009	39
	G 24. No Health Insurance among Adults Age 18 to 64, Broome County, NY, 2008-2009	39
	G 25. Percentage of Adults with Health Insurance (age 18-64 years), Broome County (single year), 2006-2010 [Crude Rate]	40
	G 26. Percentage of Adults (age 18-64) with Health Insurance, 2010	40

	G 27. Percentage of Children with Health Insurance (age < 19 years), Broome County (single year), 2006-2010 [Crude Rate]41
	G 28. Percentage of Children< 19 Years with Health Insurance, 201041
Q	UALITY OF CARE42
	G 29. Quality Health Care among Adults [Age-Adjusted], Broome County, NYS, 200942
	G 30. Age-adjusted Percentage of Adults who did not Receive Medical Care Because of the Cost, 2008- 2009
	G 31. Adults with Regular Health Care Provider, Broome County, NY, 2008-200943
	G 32. Cost Prevented Visit to Doctor within the Past Year among Adults, Broome County, NY, 2008- 200943
	G 33. Visited a Doctor for Routine Checkup within the Past Year, Broome County, NY, 2008-200944
	G 34. Visited a Doctor for Routine Checkup within Past Two Years, Broome County, NY, 2008-200944
	G 35. Age-adjusted Percentage of Adults with Regular Health Care Provider, 2008-200945
C	OMMUNITY ORGANIZATION SURVEY46
	G 36. What sector of the community do you represent?
	G 37. Does your organization serve any of the following vulnerable populations? My organization serves persons at risk based on
	G 38. Survey Respondent's Organizational Role by Sector
	G 39. In thinking about the mission of your organization, how important is the goal to improve the health of people who live in Broome County?48
	G 40. In thinking about the mission of your organization, how important is promoting a healthy and safe environment?
	G 41. In thinking about the mission of your organization, how important is preventing chronic diseases such as heart disease, diabetes, and stroke?50
	G 42. In thinking about the mission of your organization, how important is preventing infectious diseases such as Human Immunodeficiency Virus (HIV), Sexually Transmitted Diseases (STDs), diseases that can be prevented with vaccines or diseases that people get in healthcare settings?51
	G 43. In thinking about the mission of your organization, how important is promoting the health of women, infants, and children?
	G 44. In thinking about the mission of your organization, how important is promoting mental health and preventing substance abuse?53
	G 45. In thinking about the health needs of Broome County residents How would you rank the five priority areas that have been identified by the New York State Department of Health in the 2013-2017 Prevention Agenda? [1 = HIGHEST Priority and 5 = LOWEST Priority]54
C	OMMUNITY SURVEY55
	G 46. What is your gender?55
	G 47. What is your age? [grouped by 10-year increments]55
	G 48. What is your race?55
	G 49. Are you of Hispanic or Latino origin or descent?

G 50. What language do you mainly speak at home?	56
G 51. Are you now married, widowed, divorced, separated, or never married?	56
G 52. What is your approximate average household income?	56
G 53. What is the highest level of school you have completed or the highest degree you have received?	57
G 54. Do you rent or own the place you live?	57
G 55. Do you live or work in Broome County?	57
G 56. How do you pay for your health care?	58
G 57. In general how would you rate your overall physical health?	58
G 58. In general, how would you rate your overall mental or emotional health?	58
G 59. In the past year, have you used medical, dental, or mental healthcare services in Broome County?	59
G 60. In the past year, have you needed medical, dental, or mental healthcare services but you we not able to receive the care you needed?	
G 61. Please share your opinions about the quality of life in Broome County	60
G 62. In thinking about having a safe and healthy place to live and work, which of the following are concerns for you or you think are a problem?	
G 63. In your opinion, how adequate are the health services available in our community?	62
G 64. If you needed or used medical, dental, or mental healthcare services in the past year, which the following was/were a problem? [Check all that apply]	
G 65. In your opinion, how important are these health issues to you?	64

PROFILE OF COMMUNITY RESOURCES

G 1. Profile of Community Resources, Broome County, 2013

Service Provider	Address	Phone Number	Target Population	Services Provided		
Absolut Center for Nursing and Rehabilitation at Endicott, LLC	301 Nantucket Drive Endicott, NY 13760-2799	(607) 754- 2705	Elderly and disabled	Skilled nursing facility		
		http://www.a	bsolutcare.com			
ACHIEVE	125 Cutler Pond Road Binghamton, NY 13905	(607) 723- 8361	Individuals with developmental disabilities and their families	Day treatment, residential housing, recreation and support services		
		http://www.	achieveny.org			
Action for Older Persons, Inc.	Colonial Plaza 32 West State Street Binghamton, NY 13901-2335	607-722- 1251	Elders	Community educational resources, advocacy.		
		//www.action	forolderpersons.org	l		
The Addiction Center of Broome County	Colonial Plaza 30 West State Street 2nd Floor Binghamton , NY 13901-2232	(607) 723- 7308	Individuals with alcohol and/or drug dependency. Persons with co-occurring mental and substance abuse disorders.	Substance abuse treatment, on-site psychiatric Services and education.		
	http://ww	w.addictionce	enterofbroomecounty.org			
Alcoholics Anonymous	322 Security Mutual Bldg Binghamton, NY 13901	(607) 722- 5983	Individuals with alcohol dependency	Group support and education		
	http:/	/www.ny-aa.o	rg/local/binghamton			
Alzheimer's Association	401 Hayes Avenue Endicott, NY 13760-3180	(607) 785- 7852	Alzheimer's patients and their families, providers	Education, advocacy, support groups, respite services.		
	<u>htt</u>	p://www.alz.o	rg/centralnewyork			
American Cancer Society	13 Beech Street Johnson City, NY 13790-1018	1-800-227- 2345	Cancer patients and their families, Providers	Educational resources, support services.		
			v.cancer.org			
American Heart Association	PO Box 3049 Syracuse, NY 13220	(607) 723- 0208	Cardiac patients and their families, providers	Educational resources, support services.		
			nericanheart.org			
American Lung Association of Mid-New York	No local office within Broome County.	No local phone number.	Individuals with lung disease.	Educational resources, advocacy, referral, smoking cessation programs, summer residential camp for youth		
		http://ww	w.alany.org	ages 7 – 13 with asthma		
http://www.alany.org						

Service Provider	Address	Phone Number	Target Population	Services Provided
American Red Cross	620 East Main Street Endicott, NY 13760-5026	(607) 785- 7207	General population, providers	Educational resources and classes, disaster and emergency relief services.
			oss.org/ny/endicott	T
Arthritis Foundation of Upstate NY	3300 Monroe Avenue Suite 319 Rochester, NY 14618-4617	(585) 264- 1480	General population, providers	Educational resources and referral.
	1	http://www	v.arthritis.org	
Association for Vision Rehabilitation and Employment	174 Court Street Binghamton, NY 13901-3514	(607)724- 2428	Individuals with visual disabilities	Educational resources, employment support, referrals, visual rehabilitation.
' '		http://ww	w.avreus.org	
Autism Society of America	No local address.	No local phone number.	Individuals with autism and their families	Educational resources, advocacy, public awareness
			utism-society.org	
Berkshire Farm Center and Services for Youth Binghamton Area Rainbow Association (BARA) Binghamton University (BU)	2-8 Hawley Street Binghamton, NY 13901-3114	http://www.b No phone number	Children and their families erkshirefarm.org Advocacy for the GLBT community Community Confidential HIV counseling and testing, psychological testing, Learning Disabilities Unit for children,	Foster care, residential treatment and transitional support services, preventive services, temporary shelter and reunification to runaway and homeless youth and youth at risk for homelessness Individuals who are gay, lesbian, bisexual and transgender (GLBT) Binghamton University Students, and Children
		http://www.k	Health Center for students.	
Birthright of Binghamton	435 Main Street Suite 30 Johnson City, NY 13790- 1931	(607) 798- 7661	Women of Childbearing Age	Pregnancy testing, pro-life options and support
			.birthright.org	T
Boys and Girls Club of Binghamton	90 Clinton Street Binghamton, NY 13901	(607) 723- 7404	Youth	Smart Moves – drug elimination program, vocational training, education, social development programs.

s	Phone Number	Target Population	Services Provided				
http://www.boysandgirlsclubsbinghamton.org							
ubhouse ndicott, NY 5409	(607) 754- 0225	General Population (Including Youth)	Youth services, vocational services, exercise programs for People with				
		<u> </u>	disabilities.				
- ·	_	w.bgcwb.org	Total to the contract of the				
3 Front mton, NY	(607) 722- 7225	Elderly and Disabled	Skilled nursing home facility				
	http://www	.bwrehab.com					
x 1017 mton, NY 1017	(607) 778- 5100	General Population	Educational resources, free dental clinic				
	http://www.s	unybroome.edu					
x 1766 mton, NY 1766	(607) 778- 2420	People in Need of Home Health Care or a Residential Facility Placement.	Assessment and referral to home health care services and residential facility placement.				
http	://www.gobro	omecounty.com/casa	•				
ningo St. mton, NY 2117	(607) 724- 9130	General Population	Food pantries, hospital and jail ministry, nutrition and life skills education.				
		roomecouncil.net	1				
ent Street mton, NY 2424	(607) 778- 3930	General Population	Assessment, surveillance, monitoring, regulation enforcement of environmental issues, restaurant inspection, communicable disease control, STD clinic, WIC clinics, HIV counseling and testing, home visiting for families with young children, oral health program, immunizations, traffic safety program, lead screening, TB clinic, preschool services.				
		Children Adalassants	Durantaion of Continue				
Main St. mton, NY 3199	(607) 778- 8850	Children, Adolescents, Adults and Families	Provision of Social Service programs				
		omecounty.com/dss	T -				
nange St. x 1906 mton, NY 1906	(607) 723- 9491 ext. 141	years and their Families	Educational outreach and coordination of community programs to deter youth crime and gang activity				
x 19 mto	ge St. 906 n, NY 6	ge St. (607) 723- 906 9491 ext. n, NY 141	ge St. (607) 723- Youth aged 7 – 15 906 9491 ext. years and n, NY 141 their Families				

Service Provider	Address	Phone Number	Target Population	Services Provided				
Broome County	229-231 State	(607) 778-	Children, Adolescents,	Mental health services,				
Mental Health	Street	1152	Adults	alcohol and substance abuse				
Department	Binghamton, NY		and Families	services, vocational support				
	13901							
http://www.gobroomecounty.com/mh								
Broome County	Broome County	(607) 778-	Elders	Improve and enrich quality of				
Office of Aging	Office Building	2411		life for elders, nutrition				
	P.O. Box 1766 4 th			program (Meals on Wheels),				
	Floor Binghamton, NY 13902-1766			home care for non-Medicaid				
	NY 13902-1766			elders via EISEP Program,				
				elder education,				
	httn:/	/www.gobroo	mecounty.com/senior	transportation.				
Broome County	Broome County	(607) 778-	Local Law Enforcement	Assessment and advocacy				
Traffic Safety	Health Dept. 225	2807	Agencies, General	concerning traffic safety				
Board	Front St.	2007	Population	issues.				
200.0	Binghamton, NY		· oparation					
	13905-2424							
	broomecounty.com/h			uts-focus-distracted-driving				
Broome County	43-45 Carroll	(607) 723-	Youth, African	Educational resources, civil				
Urban League	Street	7303	Americans, minorities,	rights advocacy, support				
	Binghamton, NY		and the poor.	services.				
	13901-3995	1	<u> </u>					
Due aura Carretu	Duna a man Cassantis		ww.bcul.org	Diam'r and advance of a				
Broome County	Broome County	(607) 778-	Youth and their	Planning and advocacy for				
Youth Bureau	Office Building PO Box 1766 5 th Floor	2085	Families	comprehensive services to youth and their families,				
	Binghamton, NY			coordination of services to				
	13902-1766			homeless and runaway youth				
	http:/	//www.gobrod	omecounty.com/bcyb	Homeless and randway youth				
Broome	249 Glenwood Rd.	(607) 770-	Individuals with	Residential care, outpatient				
Developmental	Binghamton, NY	0211	Developmental	services, High Risk Births				
Disabilities	13905-1695		Disabilities and their	Clinic, public education				
Services Office			Families					
(OMRDD)								
		_	.opwdd.ny.gov					
Broome-Tioga	435 Glenwood Rd.	(607) 763-	General Population,	Educational resources,				
BOCES	Binghamton, NY	3300	Providers	services for hearing impaired				
	13905-1699			People, LPN training program,				
				Pregnant and Parenting Teen				
		hadan / /	L bth cook ove	Program				
Carogiyors	260 Harry L. Drive		v.btboces.org General Population	Licensed home health care				
Caregivers	Johnson City, NY	(607) 770- 1125	General Population	agency				
	13790	1123		agency				
		://www.careg	ivershomecare.com	1				
	iicep	., / TO TO WILCOI CE	<u>,,,,,,,,,,,,,,,,,,,,,,,,,,,,,,,,,,,,,</u>					

Service Provider	Address	Phone Number	Target Population	Services Provided		
Catholic Charities of Broome County	232 Main St. Binghamton, NY 13905-2699	(607) 729- 9166	Family, Mental Health, youth, and residential services	Advocacy, community planning, prevention services, residential treatment, outpatient treatment, case management, vocational training, support services.		
	<u>htt</u>	p://www.cath	oliccharitiesbc.org			
Child Advocacy Center (CAC)	377 Robinson St. Binghamton, NY 13904-4101	(607) 723- 3200 or 722-4256	General Population, including providers and consumers	Prevention of child abuse and neglect		
	_		vw.cvac.us			
Children and Youth Services Council of Broome County	Broome Community College 907 Upper Front Street Binghamton, NY 13901-2341	(607) 778- 5210	At-risk Youth and their families	Provides a forum for interagency collaboration that serves youth and families.		
	10001 10:1	http://www.c	yscbroome.org			
Citizen Action of New York	477 State Street Binghamton, NY 13905-2341	(607) 723- 0110	General Population	Advocacy for health care coverage		
		1	nactionny.org			
Coalition for Home Health Care	c/o Action for Older Persons 32 W. State St. Binghamton, N.Y. 13901-2335	(607) 722- 1251	Elder population	Ensure cooperation and coordination among providers, community education.		
			forolderpersons.org			
Community Options of the Southern Tier	182-184 State St. Binghamton, NY 13901-2910	(607) 722- 5971	Individuals with disabilities.	Residential and employment services		
	http://v	www.comop.or	g/newyorkbinghamton			
Cornell Cooperative Extension - Broome County	840 Upper Front St. Binghamton, NY 13905-1500	(607) 772- 8953	Young Parenting Families at Risk	Educational resources focusing on parenting and nutrition		
	http://medi	a.cce.cornell.e	du/hosts/counties/broom	1 e		
Crime Victims Assistance Center (CVAC)	377 Robinson St. Binghamton, NY 13904-1773	(607) 723- 3200	Victims of crimes and their families.	Direct services for crime victims, community education and prevention for youth at risk of becoming victims.		
			ww.cvac.us	T		
American Diabetes Association of CNY	P.O. Box 309 East Syracuse, NY 13057-0309	1-800- DIABETES	Individuals with Diabetes, General Population, Providers	Diabetes education, camper scholarships for youth with diabetes		
http://www.diabetes.org						
Dr. Garabed A. Fattal Community Free Clinic	225 Front Street Binghamton, NY 13905-2424	(607) 772- 3519 or (607) 778- 3938	Adults Without Health Insurance	Primary & preventative health care and referrals to social services		
http://www.upstate.edu/fattalclinic						

Camias Bussidas	Adduses	Phone	Towart Domilation	Camilana Bussiidad
Service Provider	Address	Number	Target Population	Services Provided
Epilepsy	1650 South	(800-724-	Individuals and Families	Educational resources,
Foundation –	Avenue Suite 300	7930	affected by epilepsy	advocacy and support
Rochester,	Rochester, NY		and related	services
Syracuse,	14620-3926		neurological	
Binghamton			impairments	
	T		pilepsy/uny.org	
Fairview Recovery	5 Merrick St.	(607) 722-	Individuals with	Assessment, case
Services	Binghamton, NY	8987	Chemical Dependency	management, residential
	13904-1109			treatment, and support
				services
			w.frsinc.org	
Family and	229 State Street	(607) 729-	General Population	Adoption services, Adolescent
Children's Society	Binghamton, NY	6206		Pregnancy Prevention
	13905-2596			Program, counseling, home
				care, sexual abuse treatment,
				supervised visitation, Family
		http://waxa	/.familycs.org	Homes for Elderly Program.
Family Enrichment	24 Cherry St. P.O.	(607) 723-	Children and Families	Head Start, coordinate
Network	Box 997 Johnson	8313	Ciliuren and Families	childcare services,
Network	City, NY 13790-	6515		educational support to
	0997			childcare providers.
		ttn://www.fan	nilyenrichment.cc	cinideare providers.
Family Planning of	117 Hawley St.	(607) 723-	Youth and Adults	Reproductive health care,
South Central NY	Binghamton, NY	8306	. out. and mante	educational resources,
	13901			advocacy
		http://www	w.fpscny.org	,
Ferre Institute	124 Front Street	(607) 724-	General Population	Genetic counseling, Lesbian
	Binghamton, NY	4308	·	and Gay Family Building
	13905-3102			Project
		http://ww	w.ferre/org	
First Call for Help-	P.O. Box 550	(607) 729-	Providers, General	Links consumers with
United Way of	Binghamton, NY	9100	Population	appropriate services and
Broome County	13902-0550			community resources
	ı	1	unitedway/org	
Garden Home for	91 Walnut Street	(607) 724-	Adults	Adult care facility
Adults	Binghamton, NY	5763		
	13905-5763			
	T	1	te available	Г
Good-Shepherd	80 Fairview	(607) 724-	Elderly and Disabled	Skilled nursing facility,
Fairview Home	Avenue	2477		residential apartments, adult
	Binghamton, NY			care facility.
	13904	1		
	435 D 11 5:		.gsfhome.com	
Greater	425 Robinson St.	(607) 724-	Children, Adolescents,	Mental health services,
Binghamton	Binghamton, N.Y.	1391	and Adults with Mental	residential care,
Health Center	13904-1735		Health Disabilities and	comprehensive inpatient and
			their Families	outpatient treatment
	1 //	<u> </u>	1.16 100 10 16 100	services.
	http://www.on	nn.ny.gov/omh	web/facilities/bipc/facility	<u>y.htm</u>

Service Provider	Address	Phone	Target Population	Services Provided	
		Number			
Handicapped	18 Broad St.	(607) 798-	Developmentally and	Diagnostic treatment,	
Children's	Johnson City, NY	7117	Physically Disabled	audiology services, residential	
Association of the	13790-2198		Individuals, Primarily	and respite services, speech	
Southern Tier			Children and their Families	therapy.	
			hcaserves.com		
HIV Primary Care	Ivy Medical Arts	(607)737-	Individuals with	Nutritional counseling and	
Clinic at Arnot	Bldg. Suite 206	8188	HIV/AIDS	food vouchers	
Health	600 Ivy St. Elmira,				
	NY 14905	1 //			
Intenfeith Cealitien	402 Diverside		w.aomc.org	Educational management	
Interfaith Coalition	183 Riverside	(607) 729-	General Population	Educational resources,	
on Sexual Identity	Drive Binghamton,	1641		support services.	
	NY 13905-4171	n.//wwhinahaa	nton org/intorfoith		
Interim Healthcare	38 Front Street	0://uubingnan (607) 722-	nton.org/interfaith General Population	Licensed home health care	
of Binghamton,	Suite D	6461	General Population	agency	
Inc.	Binghamton, NY	0401		agency	
	13905				
		ı nterimhealthca	are.com/binghamtonnewy	vork	
Kidney Foundation	731 James Street	(315) 476-	General Population,	Educational resources,	
of Central New	Suite 200	0311	Kidney Patients,	financial support for patients	
York	Syracuse, NY		Transplant Recipients,	and donors.	
	13203-2040		Kidney Donors		
		http://www.	cnykidney.org		
Lourdes Hospital	169 Riverside	(607) 798-	General Population	Primary, dental and acute	
	Drive Binghamton,	5111		hospital care, community	
	NY 13905-4198			health and wellness	
				programs, durable medical	
				equipment, Hospice,	
				rehabilitation, and home care	
		h. 4.4 / /		services.	
Logal Aid Sociatio	160 Matar Street		/.lourdes.com	Assists with counseling,	
Legal Aid Society of Mid-New York	168 Water Street Binghamton, NY	(607) 231- 5900	Individuals who are not able to afford a lawyer.	advocacy, free legal	
of white-new fork	13901	3900	able to allold a lawyer.	representation for non-	
	15501			criminal legal problems.	
	l	http://www	v.lasmny.org	idi iegai prodiciiidi	
Lupus Alliance	1115 Upper Front	(607) 772-	Individuals with Lupus	Educational resources and	
New York,	Street,	6522		referrals	
Southern Tier	Binghamton NY				
Affiliate	13901-2913				
No website available					
Mental Health	153 Court Street	(607) 771-	Children and Adults,	Mental health counseling,	
Association of the	Binghamton, NY	8888	Homeless individuals or	referrals, information,	
Southern Tier	13901-3502		those at risk for	advocacy, education,	
			Homelessness	prevention, counseling and	
				advocacy for homeless	
				people.	
		http://www.	yourmha.com		

Service Provider	Address	Phone Number	Target Population	Services Provided				
Metro Interfaith	110 Chenango	(607) 772-	Elderly and Disabled	Provides housing and support				
Housing	Place Binghamton,	6766		services to persons of low to				
Management	NY 13901-1793			moderate income and the disabled.				
http://www.metrointerfaith.org								
Mom's House	770 Harry L. Drive	(607) 644-	Single Parent Students	NYS licensed Childcare center,				
	Johnson City, NY	9972	and their Children	educational workshops				
	13790-1036							
			omshouseny.org					
Mothers and	457 State Street	1-800-231-	Pregnant and Parenting	Reduce incidence of maternal				
Babies Perinatal	Binghamton, NY	0744	Women, Women of	and infant mortality and				
Network of South	13905-2341		Childbearing Age,	morbidity, facilitated				
Central NY	h++	n://www.mot	Teens hersandbabies.org	enrollment.				
Multiple Sclerosis	706 Haddonfield	1-800-532-	MS Patients and their	Educational resources,				
Association of	Road Cherry Hill	7667 ext.	Families	referral and equipment				
America	NJ 08002-2652	154	Turrines	distribution				
	1.3 00002 2002	_	sociation.org					
Muscular	6315 Fly Road	(315) 451-	People with	Educational resources,				
Dystrophy	Suite 102 East	8269	Neuromuscular Disease	referral, summer camp for				
Association	Syracuse, NY			youth aged 6 – 21 years, and				
	13057-9347			support services.				
			vw.mda.org					
Opportunities for	5 West State	(607) 723-	Disabled, Low-Income	Advocacy, emergency				
Broome	Street	6493	Children and Adults	assistance, Head Start,				
	Binghamton, NY			homeless assistance, support				
	13901-2322			services.				
	T	_	ofbonline.org					
Rural Health	2663 Main Street	(607) 692-	Rural Governmental	Promote universal access to				
Network of South	PO Box 416	7669	Bodies, Health Care	health care services.				
Central NY	Whitney Point, NY		Providers, and					
	13862-0416		Community-Based					
		http://www.	Agencies v.rhnscnv.org					
Salvation Army	3-5 Griswold St.	(607) 723-	Persons who are	Counseling, educational				
Adult	Binghamton, NY	5381	Addicted to or Abuse	resources, recreation				
Rehabilitation	13904-1511	3301	Drug/Alcohol	programs				
Center	13307 1311		Substances	- Programs				
	htt	p://www.use.	salvationarmy.org					
Samaritan	202 East Main	(607) 754-	General Population	Counseling, educational				
Counseling Center	Street Endicott, NY	2660	,	resources				
of the Southern	13760-4817							
Tier								
http://www.samaritanendicott.com								
Sepp Group	53 Front Street	(607) 723-	Elderly and Disabled	Affordable housing for low-				
(Serving the	Binghamton, NY	8989		income elders and				
Elderly through	13905-4410			handicapped households.				
Project Planning)								
http://www.seppinc.com								

Service Provider	Address	Phone Number	Target Population	Services Provided
Sheltered	200 Court Street	(607) 722-	Vocational	Individuals with disabilities
Workshop for the	Binghamton, NY	2364	opportunities	
Disabled, Inc.	13901			
	1		w.swsinc.org	
SOS Shelter, Inc.	P.O. Box 393	(607) 754-	Supportive, secure	Families affected by domestic
	Endicott, NY 13761-0393	4340 or 748-7453	surroundings for women and their	violence
	13/01-0393	748-7453	children, advocacy,	
			community education	
		http://www.	sosshelter.org	
Southern Tier AIDS	122 Baldwin Street	1-800-333-	General Population,	Educational resources, case
Program (STAP)	Johnson City NY	0892 or	Individual clients with	management, outreach,
	13790-2189	(607) 798-	HIV/AIDS and/or	support services.
		1706	Hepatitis C	
		http://www	v.stapinc.org	
Southern Tier	45 Lewis Street	(607) 651-	General population	Patient and provider
Healthlink NY	Binghamton, NY	9150		management of medical
(STHL)	13901			records, medications, and
				referral management
Cauthau Tian	425 Fact For devial.		v.sthlny.com	Advanta and
Southern Tier	135 East Frederick	(607) 724- 2111	Individuals with Disabilities	Advocacy, education, and
Independence Center (STIC)	St. Binghamton, NY 13904-1224	2111	Disabilities	support services for clients with disabilities, supportive
center (STIC)	N1 13904-1224			employment.
		http://www	w.stic-cil.org	employment.
Susquehanna	282 Riverside	(607) 729-	Elderly and Disabled	Skilled nursing facility,
Nursing and	Drive Johnson	9206	,	residential apartments,
Rehabilitation	City, NY 13790-			medical day care program
Center	2774			
		http://www.s	susnursing.com	
The Hearth at	1715 Castle	(607) 748-	Elderly and Disabled	Adult care facility
Castle Gardens	Gardens Rd.	5700		
Senior Living	Vestal, NY 13850-			
	1175	h	Ale ale a suale su a A	
United Health	35-57 Harrison St.		thehearth.net General Population	Drimary dental and acute
Services	Johnson City, NY	(607) 763- 6000	General Population	Primary, dental and acute health care, community
Services	13790	0000		health promotion, violence
	and			prevention and
	10-42 Mitchell	(607) 762-		cardiovascular risk reduction
	Avenue	2200		in schools, certified home
	Binghamton NY			health agency.
	13903			_ ,
		http://wv	vw.uhs.net	
United Methodist	10 Acre Place	(607) 775-	Elderly and Disabled	Skilled nursing facilities, adult
Homes	Binghamton, NY	6400		care facilities, assisted living
	13904-2715			programs, licensed home
				health care agencies,
				residential apartments

Service Provider	Address	Phone Number	Target Population	Services Provided		
Veteran's	425 Robinson	(607) 722-	Veterans	Physical and mental health		
Administration	Street	9100		care, transportation		
Healthcare	Binghamton, NY					
Network	13904-4198					
		http://www.s	yracuse.va.gov	_		
Volunteers of	320 Chenango St.	(607) 772-	Homeless Adults and	Housing services		
America of	Binghamton, N.Y.	1156	Families			
Western NY	13901					
	http://www.voawny.org					
Willow Point	3700 Old vestal	(607) 763-	Elderly and Disabled	Skilled nursing facilities, adult		
Nursing Home	Rd. Vestal, NY	4400		care facilities, assisted living		
	13850-2289			programs, licensed home		
				health care agencies, and		
				residential apartments.		
	http:/	<mark>//www.gobroo</mark>	mecounty.com/wpnf			
Woodland Manor	505 Clubhouse Rd.	(607) 722-	Elderly and Disabled	Adult care facility and		
	Vestal, NY 13850	3422		Alzheimer's Care		
		http://www.	emeritus.com			
Young Men's	61 Susquehanna	(607) 772-	Men	Educational resources, child		
Christian	St. Binghamton,	0572		care, emergency shelter for		
Association	N.Y. 13901-3799			men, recreation programs		
(YMCA)						
		http://www	.bcymca.com			
Young Women's	80 Hawley St.	(607) 772-	Women	Educational resources,		
Christian	Binghamton, N.Y.	0340		housing, breast/cervical		
Association	13901-0340			health program, recreation		
(YWCA)				programs		
	<u>ht</u>	tp://www.ywo	cabinghamton.org			

Updated October 2013

STEERING COMMITTEE MEMBERS

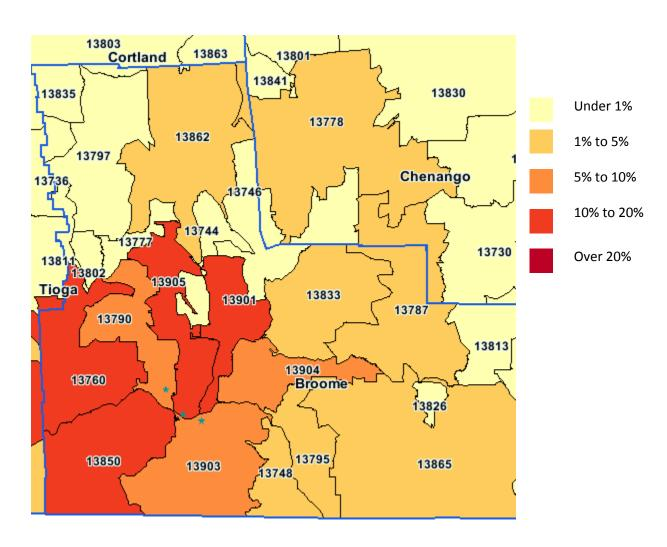
G 2. Community Health Assessment 2013-2017 Steering Committee Members

NAME	AGENCY	REPRESENTING
Karen Bayer Director of Community Health Services	United Health Services Hospitals 33-57 Harrison Street Johnson City, NY 13790	Hospital System
Lisa Bobby Director of Strategic Planning	Lourdes Hospital 169 Riverside Drive Binghamton, NY 13905	Hospital System
Lenore L. Boris, JD, MS Associate Dean	SUNY Upstate Medical University Clinical Campus at Binghamton 425 Robinson Street Binghamton, NY 13901	SUNY Upstate/ Free Clinic
Don Bowersox Deputy Commissioner for Services	Broome County Social Services Department 36-42 Main Street Binghamton, New York 13902	Social Services
Kathleen Bunnell Director	Broome County Office for Aging County Office Building, Government Plaza Binghamton, NY 13902	Seniors
Alan Buyck District Superintendent	Broome Tioga BOCES 435 Glenwood Road Binghamton, NY 13905	School Health
Sharon Chesna Executive Director	Mothers and Babies Perinatal Network of SCNY 457 State Street Binghamton, N.Y. 13901	Maternal Child Health
Claudia Edwards Public Health Director	Broome County Health Department 225 Front Street Binghamton, NY 13905	Public Health
Lynne Esquivel CCSI Performance Management Analyst	Broome County Mental Health One Hawley Street Binghamton, New York 13905	Mental Health
Anthony Fiala Broome County Legislator	Broome County Legislature County Office Building Binghamton, NY 13902	Elected Official
Nicki French Administrative Coordinator	United Way of Broome County PO Box 550 Binghamton, NY 13902	United Way/ Non-Profits
Dr. Hemant Gupta Chief Medical Information Officer	Our Lady of Lourdes Hospital 169 Riverside Drive Binghamton, NY 13905	Hospital System
Pamela Guth Director of Community Health Services	Rural Health Network of SCNY PO Box 416 Whitney Point, NY 13862	Rural Health

NAME	AGENCY	REPRESENTING
Yvonne Johnston CHA Coordinator	Binghamton University Decker School of Nursing PO Box 6000 Binghamton, NY 13902-6000	Public Health
Leslie Kannus Director of Community Health Services	Rural Health Network of SCNY PO Box 416 Whitney Point, NY 13862	Rural Health
Robin Kinslow-Evans Vice President, Strategy & Market Development	United Health Services Hospitals Binghamton General Hospital 10-42 Mitchell Avenue Binghamton, NY 13903	Hospital System
Amelia LoDolce Health Initiatives Manager	United Way of Broome County P.O. Box 550 Binghamton, NY 13902	United Way/ Non-Profits
Mary McFadden Supervising Public Health Educator	Broome County Health Department 225 Front Street Binghamton, NY 13905	Public Health
Wayne Mitteer Executive Advisor, Administration	Our Lady of Lourdes Hospital 169 Riverside Drive Binghamton, NY 13905	Hospital System
Dr. Christopher Ryan Medical Director & Clinical Associate Professor of Family Medicine	Broome County Health Department 225 Front Street, Binghamton, NY 13905 Upstate Medical University Clinical Campus at Binghamton Binghamton, NY 13904	Health Population Based Medicine
Jack Salo Executive Director	Rural Health Network of SCNY PO Box 416 Whitney Point, NY 13862	Rural Health
Cameron Soule Director, Lourdes Physician Network, Operations	Our Lady of Lourdes Hospital 169 Riverside Drive Binghamton, NY 13905	Hospital System
Lea Webb Owner	Webb Consulting PO Box 572 Binghamton, NY 13902	Community Representative
Pat Williams Manager, Decision Support and Market Research	United Health Services Hospitals Binghamton General Hospital 10-42 Mitchell Avenue Binghamton, New York 13903	Hospital System

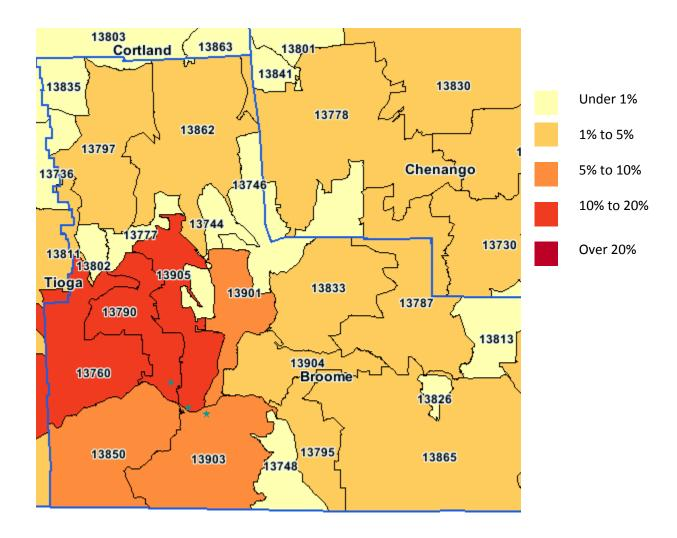
ACCESS TO CARE

G 3. Our Lady of Lourdes Memorial Hospital, Percent Hospital Discharges by Zip Code, 2008-2009



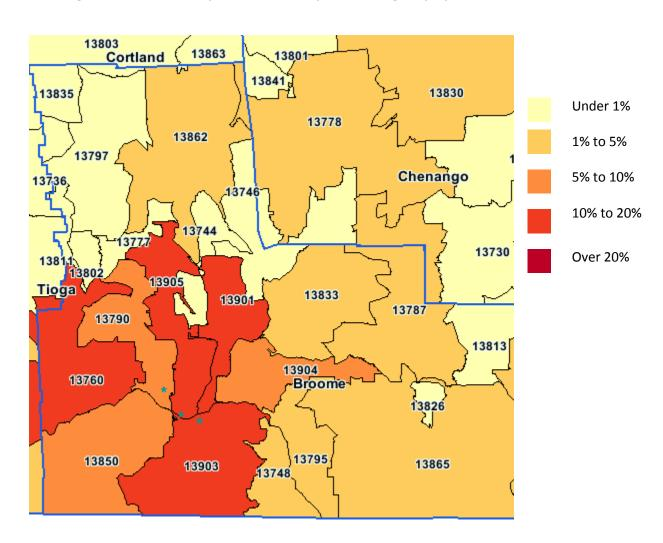
SOURCE: New York State Department of Health, Prevention Quality Indicators, 2008-2009

G 4. Wilson Medical Center, Percent Hospital Discharges by Zip Code, 2008-2009



SOURCE: New York State Department of Health, Prevention Quality Indicators, 2008-2009

G 5. Binghamton General Hospital, Percent Hospital Discharges by Zip Code, 2008-2009



SOURCE: New York State Department of Health, Prevention Quality Indicators, 2008-2009

G 6. Primary Care Sites, Broome County

Affiliated with Lourdes Hospital

Refer to the following Website: https://www.lourdes.com/primary-care/

Facility	Address	Phone	Hours of Operation
Associates in	105 Ridgehaven Drive	(607) 786-4822	8:00 am – 5:00 pm Mon., Tues., Thurs., and Friday
Family	Vestal, N.Y. 13850		8:00 am – 7:00 pm Wednesday
Medicine			8:00 am – 12:00 pm Saturday
			Evening & Weekend appointments are also
			available.
Center for	303 Main St.	(607) 798-8058	8:00 am - 5:00 pm Monday through Thursday
Family Health	Binghamton, N.Y.		9:00 am – 5:00 pm Friday
	13905		Appointments are required.
DePaul	303 Main Street	(607) 729 -8687	8:00 am – 5:00 pm Monday – Thursday
Pediatrics	Binghamton, N.Y.		9:00 am – 4:30 pm Friday
	13905		24 Hour Telephone Coverage.
Endocrinology	169 Riverside Drive	(607) 798- 6701	9:00 am – 5:00 pm Monday - Friday
	Binghamton, N.Y.		
	13905		
Binghamton	1130 Upper Front St.	(607) 772-2995	8:30 am – 5:00 pm Monday through Friday
Family Practice	Binghamton, N.Y.		Appointments are required.
	13905		
Johnson City	153 Oakdale Road.	(607) 797-2917	8:00 am – 8:00 pm Monday
Family Practice	Johnson City, N.Y.		8:00 am – 5:00 pm Tues., Wed., Friday
	13790		8:00 am – 6:00 pm Thursday
			Evening appointments are available by
			appointment. Appointments are required.
Hancock Family	39 East Main Street	(607) 637-5700	8:30 am – 4:30 pm Monday through Friday
Practice	Hancock, N.Y. 13783		Appointments are required.
Owego Family	500 5 th Avenue Owego,	(607) 687-1122	8:00 am – 4:30 pm Monday through Friday
Practice	N.Y. 13827		Appointments are required.
Whitney Point	2660 Main Street	(607) 692-3600	7:00 am- 5:00 pm Monday through Friday
Family Practice	Whitney Point, N.Y.		Appointments are required.
	13862	,>	
N. Tioga Center	13293 Route 38,	(607) 657-8521	7:30 am – 4:30 pm Mon - Wed.
for Family	Richford, N.Y. 13835		7:30 am – 4:00 pm Tues., Thurs., and Friday
Medicine			8:00 am – 12:00 pm Saturday
			Evening and Weekend appointments are also
- "	464 81 11 8 1	(607) 700 6476	available.
Pediatrics	161 Riverside Drive	(607) 798-6176	8:30 am – 5:00 pm Monday through Friday
	Suite 206		8:30 am – Noon Saturday
	Binghamton, N.Y.		24-hour telephone coverage. Appointments are required.
Pediatric	169 Riverside Drive	(607) 798-5524	9:00 am – 5:00 pm Monday through Friday
Endocrinology	Binghamton, N.Y.	(007) 790-3324	Closed major holidays. Providers work varied
Litadeliliology	13905		hours.
Primary Care	276-280 Robinson St.	(607) 722-2769	8:00 am – 4:30 pm Monday through Friday
Associates	Binghamton, N.Y.	(007) 722-2709	Appointments are required.
Associates	13904		Appointments are required.
Primary Care	20-24 S. Washington St.	(607) 772-6161	8:30 am – 5:00 pm Monday through Friday
Associates	Binghamton, N.Y.	(307) 772-0101	Appointments are required.
Associates	13903		Appointments are required.
	13303		

Facility	Address	Phone	Hours of Operation
Primary Care	415 East Main St.	(607) 785-2460	9:00 am – 5:00 pm Monday through Friday
Associates	Endicott, N.Y. 13760		Appointments are required.
Riverside	161 Riverside Drive	(607) 798-6700	8:00 am – 5:00 pm Monday through Friday
Medical	Suite 206		Appointments are required.
	Binghamton, N.Y.		
	13905		
Vestal Medical	1020 Vestal Parkway	(607) 754-5342	8:00 am – 5:00 pm Monday through Friday
Associates	East		Appointments are required.
	Vestal, N.Y. 13850		

Affiliated with United Health Services

Refer to the following Website: http://www.uhs.net/?id=234&sid=1

Facility	Address	Phone	Hours of Operation
UHS Primary	33 Mitchell Ave. Suite	(607) 762-3281	9:00 am – 5:00 pm Monday through Friday
Care	102		Same day appointments are available.
Binghamton	Binghamton, N.Y.		
	13903		
UHS Primary	142 Clinton St.	(607) 762-2660	8:00 am – 5:00 pm Monday through Friday
Care Clinton	Binghamton, N.Y.		Appointments are required.
Street	13905		
UHS Pediatrics	34 Mitchell Avenue	(607) 762-2468	8:00 am to 5:00 pm
	Binghamton, N.Y.		Same day appointments available.
	13903		
Deposit Family	53 Pine St.	(607) 467-4195	8:30 am – 5:00 pm Monday through Friday
Care Center	Deposit, N.Y. 13754		Appointments are required.
Franklin	262 Conklin Avenue	(607) 762-6017	7:30 am to 4:30 pm Monday thru Friday
Elementary	Binghamton, N.Y.		
School	13903		
Johnson City	40 Arch St.	(607) 763-6075	8:00 am - 5:00 pm Monday through Thursday
Family Care	Johnson City, N.Y.		8:30 am-4:30 pm Friday
Center	13790		9:00 am - 10:00 pm Saturday
			Appointments are required.
Roosevelt	9 Ogden Street	(607) 762-6012	7:30 am to 4:30 pm Monday thru Friday
Elementary	Binghamton, N.Y.		
School	13901		
Windsor Family	5 College Avenue	(607) 655-1230	8:30 am – 5:00 pm Monday, Thursday, Friday 8:30
Care Center	Windsor, N.Y. 13865		am to 7:00 pm Tuesday and Wednesday
			Appointments are required.

United Health Services Walk-in Locations

Refer to the following Website: http://www.uhs.net/?id=994&sid=1

Facility	Address	Phone	Hours of Operation
UHS Walk-In Chenango	91 Chenango Bridge	(607) 648-4151	Open 7 days per week from 8 am-8p
Bridge	Road Chenango		Call for Holiday hours.
	Bridge, N.Y. 13901		
UHS Walk-In Endicott	1302 E. Main St.	(607) 754-7171	Open every day 8:00 am to 8:00 pm; Call for
	Endicott, N.Y. 13760		holiday hours.
UHS Walk-In Center	4 Newton Ave.	(607) 337- 4034	8:00 am-6:00 pm Monday
Norwich	Norwich, N.Y. 13815		8:00 am – 4:45 pm Tuesday-Friday
			9:00 am – 3:00 pm Saturday
UHS Walk-In Vestal	4417 Vestal Parkway	(607) 729 - 2144	The walk-in is open 7 days a week from
	East		8:00 am – 8:00 pm
	Vestal, N.Y. 13850		

United Health Services School-Based Health Centers

Refer to the following Website: http://www.uhs.net/?id=236&sid=1

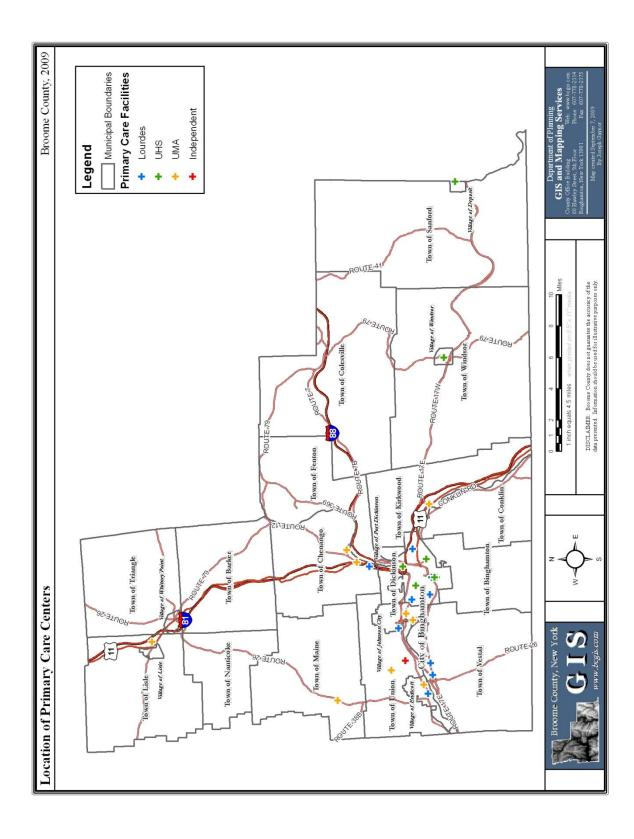
Facility	Address	Phone	Hours of Operation
UHS School Based	9 Ogden Street	(607) 762-6012	7:30 am – 4:30 pm Monday - Friday
Clinic - Franklin	Binghamton, N.Y.		
Elementary School	13901		
UHS School Based 262 Conklin Ave.		(607) 762- 6017	7:30 am – 4:30 pm Monday - Friday
Clinic - Roosevelt	Binghamton, N.Y.		
Elementary School	13903		

Independent Multi-Physician Practices

Refer to the following Website: http://www.endwellfamily.com/

Facility	Address	Phone	Hours of Operation
Endwell Family	415 Hooper Road	(607) 754-3863	Open daily from 9:00 am-9:00 pm.
Physicians	Endwell, N.Y. 13760		

G 7. Location of Primary Care Centers in Broome County, New York, 2009



G 8. Ambulance Services, Broome County

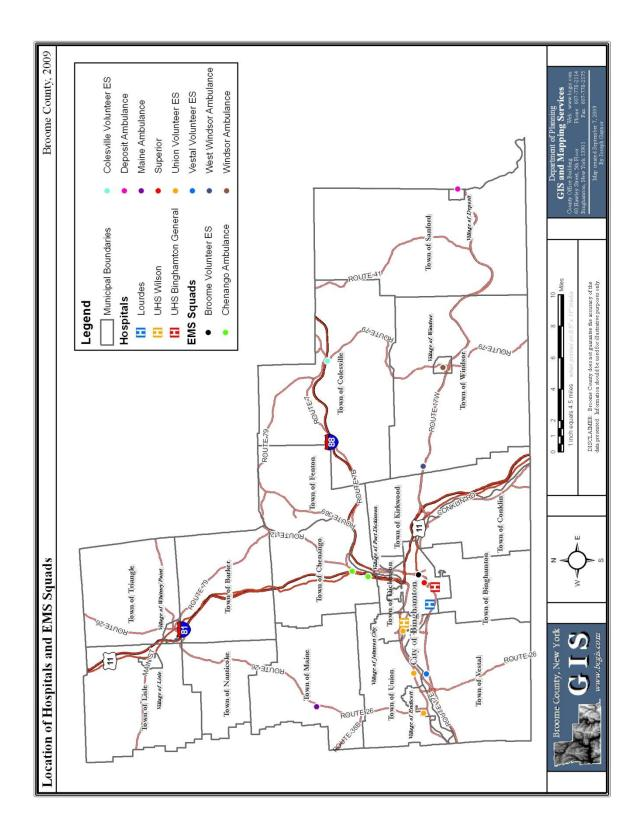
Refer to the following Website: http://www.health.state.ny.us/nysdoh/ems/counties/broome.htm

Agency Name	Address	Level of Care
Binghamton Bureau of Fire, City of	38 Hawley Street, Binghamton	Paramedic
Broome County Emergency Medical Services	153 Lt. VanWinkle Drive, Binghamton	
Broome Volunteer Emergency Squad, Inc.	11 Water Street, Binghamton	Paramedic
Chenango Ambulance Service, Inc.	1135 Upper Front Street, Binghamton	Paramedic
Colesville Volunteer Ambulance Service	26 King Road, Harpursville	Paramedic
Deposit Fire Department First Aid and Rescue Company	130 Second Street, Deposit	Advanced EMT- Intermediate
Harpur's Ferry Student Volunteer Ambulance Service, Ltd.	4400 Vestal Parkway - East	Paramedic
Maine Emergency Squad	847 E. Maine Rd	Paramedic
Superior Ambulance Service, Inc.	46 Exchange Street, Binghamton	Paramedic
Union Volunteer Emergency Squad, Inc.	8 S. Avenue B, Endwell	Paramedic
Vestal Volunteer Emergency Squad Inc.	324 Myrtle Street, Vestal	Paramedic
Windsor Emergency Services, Inc.	Academy and College Sts., Windsor	Paramedic

G 9. Broome County Basic Life Support Non-Transporting EMS Agencies

Agency Name	Address
Broome Security Med Team	Governmental Plaza, PO Box 1766, Binghamton NY 13902
Chenango Bridge Fire Department	Po Box 12, Chenango Bridge NY 13745
Chenango Fire Company, Inc.	86 Castle Creek Road, Binghamton NY 13901
Chenango Forks First Response Unit	PO Box 139, Chenango Forks NY13746
Choconut Center Volunteer Fire Company	1011 Middle Stella Ireland Road, Binghamton NY 13905
Conklin Volunteer Fire Department	1034 Conklin Road, Conklin NY 13748
East Maine Fire Company	847 East Maine Road, Johnson City NY 13790
Endicott Fire Department, Village of	1009 East Main Street, Endicott NY 13760
Endwell Fire Department	3508 Country Club Road, Endwell NY 13760
Five Mile Point Fire Company, Inc.	16 Crescent Drive, Kirkwood NY 13795
Glen Aubrey Fire Department	3920 NY Route 26, PO Box 328, Whitney Point NY 13862
Greater Binghamton Airport Med Team	2534 Airport Road, Box 16, Johnson City NY 13790
Harpursville Fire Department	2 Main Street, PO Box 98, Harpursville NY 13787
Hillcrest Fire Company Inc.	1115 Avenue B, Binghamton NY 13901
Johnson City Fire Department	320 Harry L Drive, Johnson City NY 13790
Kirkwood Fire Company	297 Main Street, Kirkwood NY 13795
Lisle Fire Company Inc.	PO Box 306, Lisle NY 13797
Nanticoke Fire Company, Inc.	1042 Nanticoke Road, PO Box 138, Maine NY 13802
Port Crane Fire Company Inc.	844 Route 369, Port Crane NY 13833
Port Dickinson Fire Company	786 Chenango Street, Binghamton NY 13901
Sanitaria Springs First Response Unit	811 State Route 7, Port Crane NY 13833
Triangle Volunteer Fire Company Inc.	3621 NY Route 206, Whitney Point NY 13862
Union Center Fire Company, Inc.	PO Box 8800, Endicott NY 13762
West Corners Fire Department	500 Day Hollow Road, Endicott NY 13760
Whitney Point Fire Department	PO Box 1006, Whitney Point, NY 13862

G 10. Location of Hospitals and EMS Squads in Broome County, New York, 2009



G 11. Number of Physicians Practicing in Broome County by Primary Specialty as Listed by the Broome County Medical Society, 2013

Medical Specialty	Number of Physicians	Medical Specialty	Number of Physicians
Primary Specialty	0	Nephrology	4
Addiction Medicine	0	Neurological Surgery	3
Allergy and Immunology	5	Neurology	6
Anatomic/Clinical Pathology	3	Neuroradiology	2
Anesthesiology	18	Obstetrics & Gynecology	18
Breast Surgery	2	Occupational Medicine	1
Cardiology	6	Ophthalmology	11
Cardiovascular & Thoracic Surgery	3	Orthopedic & Hand Surgery	4
Cardiovascular Diseases	2	Orthopedic Surgery	9
Chemical Dependency	1	Osteopathic Surgery	0
Colon-Rectal Surgery	2	Otolaryngology	0
Dermatology	3	Otorhinolaryngology	5
Diagnostic Radiology	19	Palliative Care	2
Emergency Medicine	14	Pathology	5
Endocrinology & Diabetes	1	Pediatric Gastroenterology	1
Endocrinology	5	Pediatrics	24
Endocrinology, Nephrology	1	Perinatology	1
Family Medicine	73	Physical Medicine & Rehabilitation	4
Gastroenterology	6	Plastic & Hand Surgery	3
General & Vascular Surgery	5	Plastic Surgery	3
General Practice	1	Psychiatry	10
General Surgery	16	Pulmonary & Sleep Disorder	3
Geriatric Medicine	4	Pulmonary Diseases	4
Gynecology	3	Radiation Oncology	4
Hematology/Oncology	2	Radiology	6
Hospitalist	21	Retinal Surgery	1
Infectious Diseases	2	Rheumatology	4
Internal Medicine	45	Sports Medicine	2
Interventional Pain Management	1	Urology	8
Medical Oncology	2	Vascular Surgery	1
Neonatal-Perinatal Medicine	0		
Neonatology	1		

SOURCE: Sixth District County Medical Society of the State of New York in South-Central New York State, 2013

G 12. Health Professionals in Broome County, 2013

	Broome	County	Southern Tier			
Health Occupations	Number	per 100,000	per 100,000	Mean Age	% Female	% URM
Physicians	603	306.4	223	53	22.7	6.1
Primary Care Physicians	230	117.1	98	52	29.4	6.0
Family/General Practice	85	43.0	44	50	30.6	4.2
Internal Medicine (General)	91	46.3	34	52	24.8	8.0
Pediatrics	29	14.6	11	56	42.0	6.0
Obstetrics/Gynecology	26	13.2	9	52	25.0	9.8
Other Specialists	372	189.3	126	55	17.5	6.0
Internal Medicine Specialists	76	38.4	24	55	11.1	4.7
General Surgeons	21	10.6	7	56	10.0	10.0
Surgery Subspecialists	72	36.4	24	55	7.5	3.9
General Psychiatrists	44	22.5	17	58	30.7	11.3
Other	160	81.4	54	53	21.7	5.5
Chiropractors	41	20.8	24	43	7.3	0.0
Dentists	128	65.1	50	52	32.8	30.0
Podiatrists	23	11.7	7	49	75.3	75.3
Physician Assistants	77	39.1	35	46	74.6	10.3
Nurse Practitioners	206	104.7	95	49	97.8	2.2
Midwives	9	4.6				

SOURCE: NYS Health Workforce Planning Data Guide, The Center for Health Workforce Studies, 2013

URM = Underrepresented Minority

Southern Tier Region Includes: Broome, Chenango, Delaware, Tioga, and Tompkins Counties

G 13. Allied Health Professionals in Broome County, 2013

	Broome County		Southern Tier			
Health Occupations	Number	per 100,000	per 100,000	Mean Age	% Female	% URM
Audiologists	7	3.6	4	45	42.7	0.0
Clinical Lab Technologists	112	56.9	48	41	54.0	6.3
Dental Hygienists	213	108.3	78	46	100.0	0.0
Dieticians/Nutritionists	47	23.9	23	52	94.3	15.7
Licensed Practical Nurses	742	377.1	417	43	94.7	6.0
Mental Health Counselors	20	10.2	12	39	62.8	7.9
Occupational Therapists	93	47.3	43	41	90.0	.0.
Occupational Therapy Assistants	14	7.1	7	46	100.0	0.0
Optometrists	27	13.7	11	58	20.3	0.0
Pharmacists	175	88.9	70	43	40.9	4.6
Physical Therapists	151	76.7	76	39	62.5	11.9
Physical Therapy Assistants	123	62.5	41	46	76.1	7.5
Psychologists	66	33.5	32	55	60.4	0.0
Registered Nurses	2,707	1,375.9	1,164	47	93.1	6.4
Respiratory Therapists	50	25.4	19	52	49.2	4.5
Social Workers	479	243.5	230	44	81.7	7.2
Speech Language Pathologists	114	57.9	58	44	100.0	3.8

SOURCE: NYS Health Workforce Planning Data Guide, The Center for Health Workforce Studies, 2013

URM = Underrepresented Minority

Southern Tier Region Includes: Broome, Chenango, Delaware, Tioga, and Tompkins Counties

G 14. Health Workforce Sector Employment in Broome County, 2013

Workforce Sector	Southern Tier			NYS		Upstate NY		
	per 100,000	Mean Age	% Female	% URM	per 100,000	% URM	per 100,000	% URM
Other Workforce Sector Employment	56,369	41	45.3	9.9	51,905	37.5	55,734	15.0
All Health Care Sectors	5,945	44	78.0	7.6	6,537	46.5	6,746	19.4
Home Health Care	338	43	93.4	4.9	724	73.3	387	26.0
Hospitals	2,281	45	76.9	7.3	2,766	47.9	2,746	19.8
Nursing Homes	1,700	42	79.1	7.3	1,205	48.2	1,659	24.0
Offices and Clinics	1,626	44	75.0	8.8	1,843	32.6	1,954	13.5

SOURCE: NYS Health Workforce Planning Data Guide, The Center for Health Workforce Studies, 2013 Southern Tier Region Includes: Broome, Chenango, Delaware, Tioga, and Tompkins Counties

G 15. Broome County Long Term Care Facilities and Services

Skilled Nursing Facilities						
Facility	Skilled Nursing Facility	Assisted Living Program	Adult Care Facility			
United Methodist Homes	121	24	28			
Good Shepherd Fairview	54	32	42			
Ideal Senior Living Center	150	23	47			
Bridgewater	356	0	0			
Susquehanna Nursing and Rehabilitation Center	160	No	No			
United Methodist Homes - Hilltop	122	26	72			
Vestal	180	No	No			
Absolut	160	No	No			
Willow Point	300	No	No			
TOTAL	1,423	105	189			

Free Standing Adult Care Facilities (units)				
Riverside Manor Total Capacity = 317, goal 250, census 113				
Woodland Manor	60			
TOTAL	377 available			

Senior and Enriched Housing Facilities (apartments)				
Metro Interfaith Housing Management 37				
The Hearth at Castle Gardens	97 apartments, 32 dementia beds			
TOTAL	166			

Level One Adult Care Facilities				
Broome County DSS (supervised) Homes 26 people served				
Family and Children's Family Homes for the Elderly	35 people served			
TOTAL	61 people served			

G 16. Services Provided by Broome County Office for Aging

Caregiver Services	
Information, training, consultation, respite and support for careg	ivers to the elderly
Unduplicated Caregivers Served	542
Participants in Caregiver Training	359
Respite Hours	675
Foster Grandparent Program	
Volunteers Work With Special Needs Children	
Unduplicated Number of Foster Grandparents	70
Hours of Service Provided by Foster Grandparents	58,308
Stipend Dollars Delivered to Low-Income Volunteers	\$154,518
Health and Wellness Program	
Fostering the Health and Wellbeing of Older People through Soci	al Interaction, Educational Workshops and
Physical Activities	,
Attendance at Health Promotion Activities	24,078
Number of Recreational/Educational Activities Offered	6,956
Participants in Nutrition Education Classes	4,308
Health Insurance Information, Counseling and Assistance Program	n
Free, Unbiased and Confidential Assistance with Health Insurance	e Questions and Concerns Provided Through
Action for Older Persons, Inc. and the Office for Aging	
Unduplicated Number of Clients Receiving Individual Counseling	1,177
Estimated Annual Dollar Savings	\$820,349
Participants in HIICAP Educational Programs	1,085
Home Delivered Meals	
Healthy Meals Delivered to the Homebound	
Unduplicated Number of Clients Served	692
Number of Meals Provided	178,881
Average Number of Clients Per Day	320
Home Energy Assistance Program	
Certification of Low-Income Seniors for Help with Energy Expense	es
Applications Certified for a Benefit	2,261
Total Benefits Awarded to Low-Income Households	\$970,235
Home Repair Program	
Home Repair Services for Low-Income Seniors Provided by First V	Ward Action Council
Unduplicated Number of Households Served	33
Number of Repairs	121
In-Home Services Unit	
In-Home Assessment, Homemaker and Personal Care Services, Sh	nopping and Personal Emergency Response
Services for the Homebound	
Unduplicated Number of Clients Served	1,000
Personal Care and Chore Hours	18,645
Case Management Hours	5,067
Shopper Program: Unduplicated Number of Clients Served	56
Shopper Program: One Way Shopping Trips	1,600
PERS Units: Unduplicated Number of Clients Served	84

Information and Assistance/Senior Resource Line	
Central Source of Accurate, up-to-date Information about Benefits	, Programs and Services for Seniors and
Caregivers	
Unduplicated Number of Clients	4,109
Information and Assistance Contacts	11,502
Referrals	4,843
Average Monthly Copies of Senior News Distributed	7,386
Legal Services	
Legal Advice and Representation in Civil Matters to Seniors who Ca	an't Afford Private Counsel Provided Through
the Legal Aid Society of Mid-New York	
Unduplicated Number of Clients	273
Hours of Service	514
Mental Health Services	
Telephone Resource and Referral, In-House Assessments and Cour	nseling Provided Through the HOME Program
and the Family and Children's Society	
HOME Program Unduplicated Number of Clients	162
Family and Children's Society Hours of Service	826
Senior Centers	
Ten Sites Offering Socialization, Nutritious Meals, Wellness Activit	ies and Assistance
Unduplicated Number of Participants	3,664
Number of Meals Provided	89,479
Senior Helpers Program	
Employment Referral Service Matching Older Workers to Private I	n-Home Jobs
Number of Successful Job Matches	890
Unduplicated Number of Employers who Hired a Senior Helper	615
Unduplicated Number of Senior Helpers Matched to a Job	214
Social Adult Day Program	
Socialization for Frail Elders or Those with Dementia; Also Provides	s Family Respite
Unduplicated Number of Clients	124
Hours of Service Provided	44,563
Transportation	
Transportation Provided by Broome Transit: OFA Mini Bus, BC Cou	ntry, BC Lift
Unduplicated Number of Clients	498
Number of One-Way Trips	24,434
Weatherization Referral, Assistance and Packaging	
Assistance with Home Repairs that Improve Energy Efficiency and	Safety
Number of Unduplicated Clients	300
Total Dollars Leveraged for Clients	\$159,595

SOURCE: Broome County Office for Aging Annual Report 2012

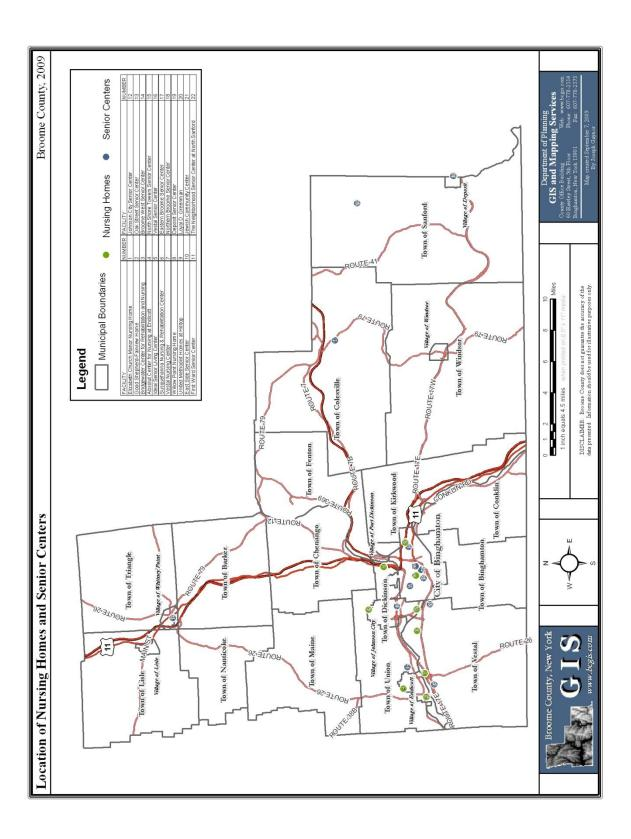
G 17. Apartment Options for Seniors and Those with Disabilities

Location	Senior Housing	Age Restrictions	Rent Subsidy	# of Units
Binghamton	ABC Housing	62 and Older	Yes	143
Binghamton	Carlisle Apartments	Individuals or Couples, 18 and Older	Yes	20
Binghamton	Crandall Hall Apartments	55 or Older, Handicapped of any age	No	24
Binghamton	East Hills Senior Housing	55 or Older, Handicapped of any age	Yes	32
Binghamton	First Ward Action Council Housing Program	Low-Income Seniors, Families, Handicapped	Yes	*
Binghamton	Good Shepherd Fairview Home	62 or Older	No	40
Binghamton	Hamilton House Apartments	55 or Older	Yes	37
Binghamton	Henry Apartments	Low-Income Elderly, Handicapped of any age	Yes	12
Binghamton	Historic Dwightsville Gateway Apartments	Low-Income Families and Individuals	Yes	13
Binghamton	Lincoln Court Apartments	62 or Older, Handicapped of any age	Yes	45
Binghamton	Metro Interfaith Housing Management Corporation	Low-Income Elderly, Handicapped	Yes	*
Binghamton	Metro Plaza Apartments	62 or Older, Handicapped of any age	Yes	150
Binghamton	North Shore Towers and Village	62 or Older, Handicapped of any age	Yes	224
Binghamton	Saratoga Apartments	Individuals or Couples, 18 and Older	Yes	34
Binghamton	Schoolhouse Apartments	55 or Older with Low Income	Yes	4
Binghamton	Stratmill Brook Apartments	55 or Older with Low Income	Yes	32
Binghamton	United Methodist Homes Manor House	65 or Older	No	8
Binghamton	United Methodist Homes St. Louise Manor	65 or Older	No	22
Binghamton	Woodburn Court I	62 and Older	Yes	147
Kirkwood	Valley View Apartments	62 or Older, Handicapped of any age	Yes	32
Conklin	Conklin Senior Housing	55 or Older	Yes	24
Deposit	Meadow Park Apartments	62 or Older, Handicapped of any age	Yes	81
Endwell	Good Shepherd Village	62 or Older	No	154
Endicott	Ideal Senior Living Center	65 or Older	No	33
Endwell	Marian Apartments	62 or Older, Handicapped of any age	Yes	102
Endicott	Nichols Notch Apartments	55 or Older	Yes	57
Harpursville	Norma Gardens	18 or Older	Yes	24

Location	Senior Housing	Age Restrictions	Rent Subsidy	# of Units
Johnson City	Harry L Apartments	55 or Older	Yes	60
Johnson City	Reynolds Pointe Senior Apartments	55 or Older	No	125
Johnson City	Riverview Apartments for Seniors	55 or Older	No	12
Johnson City	United Methodist Homes Hilltop Campus	65 or Older	No	181
Johnson City	Wells Apartments	62 or Older, 18 or Older with Mobility Impairment	Yes	49
Vestal	The Hearth at Castle Gardens	55 or Older	No	86
Vestal	Vestal Pines Apartments	Low-Income Seniors, 55 or Older	Yes	24
Whitney Point	SEPP Rural Elderly Housing Inc.	62 or Older, Handicapped of any age	Yes	28
Windsor	Windsor Woods	62 or Older, Handicapped of any age	Yes	29
Binghamton, Town	Rental Assistance Program for Private Apartments	I8 or Older	Yes	30

^{*}Various

G 18. Location of Nursing Homes and Senior Centers in Broome County, New York, 2009



HEALTH INSURANCE COVERAGE

G 19. Health Insurance Coverage Status, Broome County, NY, 2009-2011

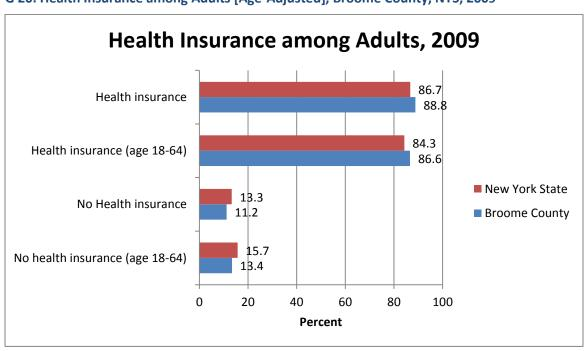
Health Insurance Coverage Status	Total	Number Uninsured	Percent Uninsured
Total civilian non-institutionalized population	197,437	18,575	9,4%
AGE			
Under 18 years	40,224	2,059	5.1%
18-64 years	126,213	16,464	13.0%
65 years and older	31,000	52	0.2%
GENDER			
Male	96,745	11,179	11.6%
Female	100,692	7,396	7.3%
RACE AND HISPANIC OR LATIONO ORIGIN			
White alone	174,971	16,088	9.2%
Black or African American alone	8,361	1,067	12.8%
Asian alone	7,417	954	12.9%
Two or more races	4,664	332	7.1%
White alone, not Hispanic or Latino	170,403	15,462	9.1%
Hispanic or Latino (of any race)	6,731	690	10.3%
NATIVITY AND CITIZENSHIP STATUS			
Native Born	186,234	17,246	9.3%
Foreign Born	11,203	1,329	11.9%
Naturalized	6,312	680	10.8%
Not a citizen	4,891	649	13.3%
EDUCATIONAL ATTAINMENT			
Civilian non-institutionalized population 25 years and older	131,381	12,215	9.3%
Less than high school graduate	13,878	1,730	12.5%
High school graduate, GED or alternative	42,339	4,798	11.3%
Some college or associate's degree	41,180	3,842	9.3%
Bachelor's degree or higher	33,984	1,845	5.4%
EMPLOYMENT STATUS			
Civilian non-institutionalized population 18 years and over	157,213	16,516	10.5%
In labor force	96,664	12,656	13.1%
Employed	88,187	10,030	11.4%
Unemployed	8,477	2,626	31.0%
Not in labor force	60,549	3,860	6.4%
WORK EXPERIENCE			
Civilian non-institutionalized population 18 years and older	157,213	16,516	10.5%
Worked full-time, year-round in the past 12 months	58,014	5,172	8.9%
Worked less than full-time, year-round in the past 12 months	43,427	7,235	16.7%

Health Insurance Coverage Status	Total	Number Uninsured	Percent Uninsured
Did not work	55,772	4,109	7.4%
HOUSEHOLD INCOME (In 2011 inflation adjusted dollars)			
Civilian household population	189,904	18,081	9.5%
Under \$25,000	42,330	5,320	12.6%
\$25,000 to \$49,999	46,743	5,883	12.6%
\$50,000 to \$74,999	38,452	3,235	8.4%
\$75,000 to \$99,999	24,408	1,285	5.3%
\$100,000 and over	38,061	2,358	6.2%
RATIO OF INCOME TO POVERTY LEVEL IN THE PAST 12 MONTHS			
Civilian non-institutionalized population for whom poverty status is determined	190,210	18,196	9.6%
Under 1.38 of poverty threshold	46,773	6,545	14.0%
1.38 to 1.99 of poverty threshold	21,005	2,912	13.9%
200 of poverty threshold and over	122,432	8,739	7.1%

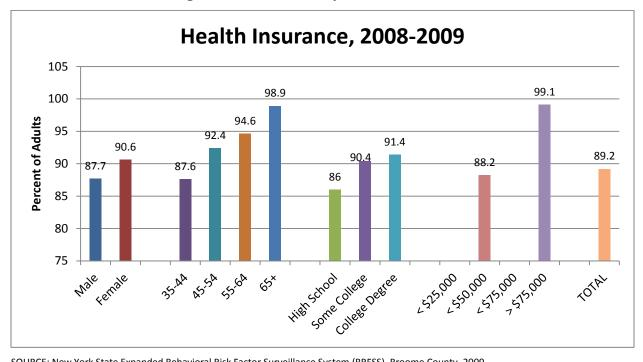
SOURCE: US Census Bureau, American Community Survey, 2009-2011 (3-year estimates)

(X) means that the estimate if not applicable or not available

G 20. Health Insurance among Adults [Age-Adjusted], Broome County, NYS, 2009

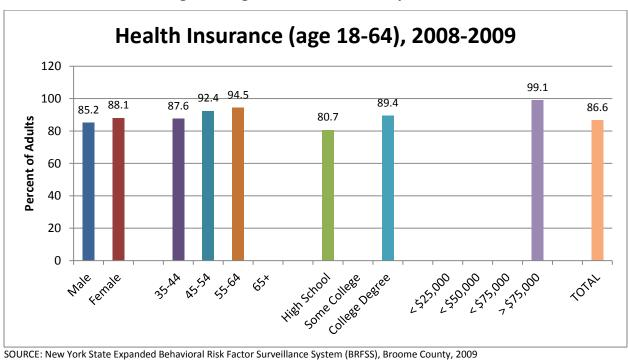


G 21. Health Insurance among Adults, Broome County, NY, 2008-2009

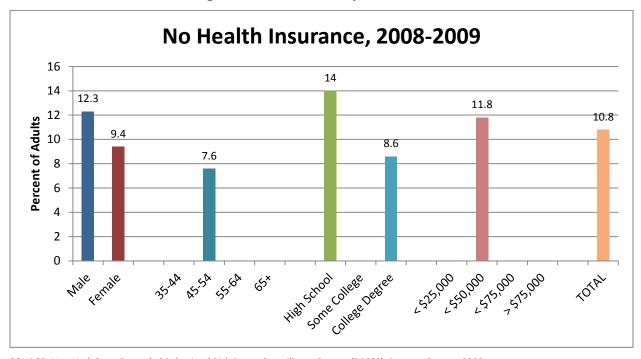


SOURCE: New York State Expanded Behavioral Risk Factor Surveillance System (BRFSS), Broome County, 2009

G 22. Health Insurance among Adults Aged 18-64, Broome County, NY, 2008-2009

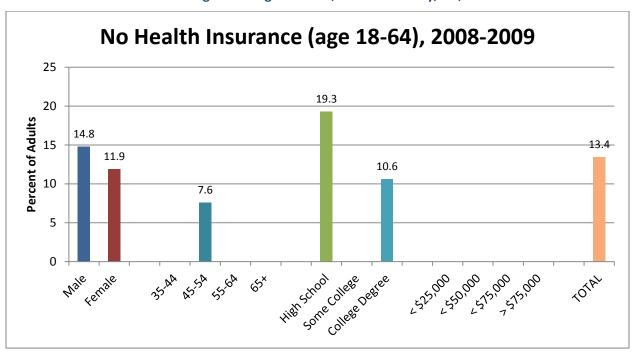


G 23. No Health Insurance among Adults, Broome County, NY, 2008-2009

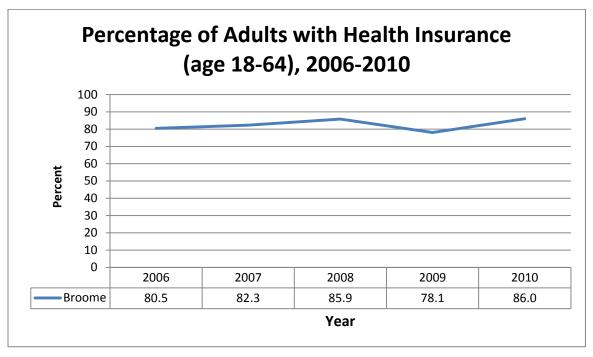


SOURCE: New York State Expanded Behavioral Risk Factor Surveillance System (BRFSS), Broome County, 2009

G 24. No Health Insurance among Adults Age 18 to 64, Broome County, NY, 2008-2009

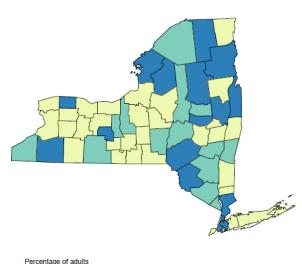


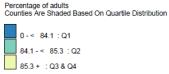
G 25. Percentage of Adults with Health Insurance (age 18-64 years), Broome County (single year), 2006-2010 [Crude Rate]



SOURCE: New York State Department of Health, County Health Indicator Reports, 2006-2010

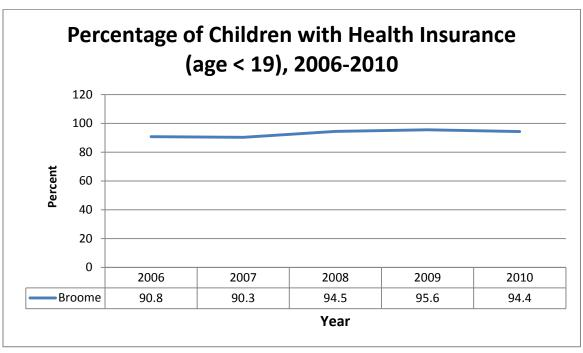
G 26. Percentage of Adults (age 18-64) with Health Insurance, 2010





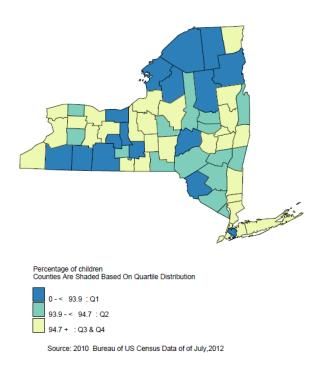
Source: 2010 Bureau of US Census Data of of July,2012

G 27. Percentage of Children with Health Insurance (age < 19 years), Broome County (single year), 2006-2010 [Crude Rate]



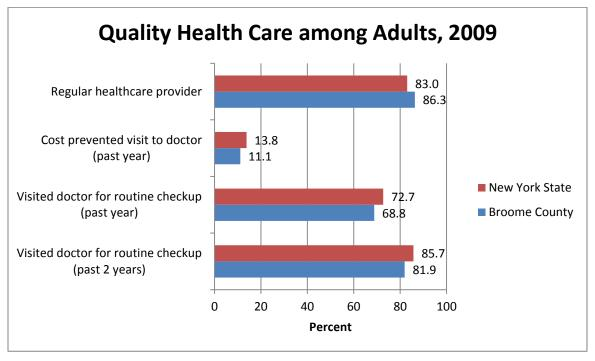
SOURCE: New York State Department of Health, County Health Indicator Reports, 2006-2010

G 28. Percentage of Children< 19 Years with Health Insurance, 2010



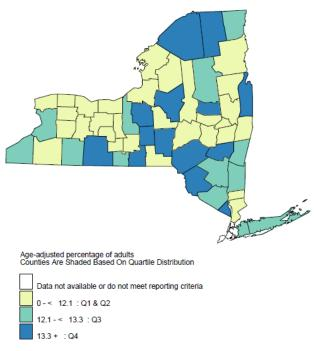
QUALITY OF CARE

G 29. Quality Health Care among Adults [Age-Adjusted], Broome County, NYS, 2009



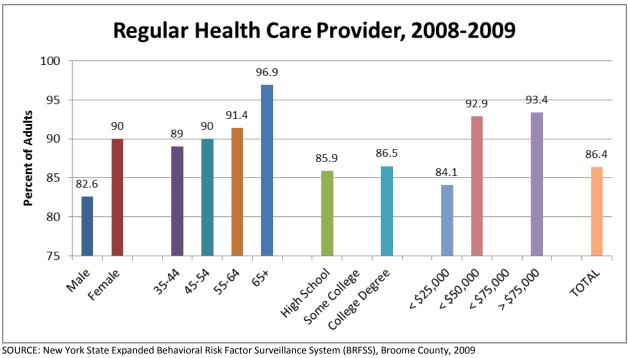
SOURCE: New York State Expanded Behavioral Risk Factor Surveillance System (BRFSS), Broome County, 2009

G 30. Age-adjusted Percentage of Adults who did not Receive Medical Care Because of the Cost, 2008-2009



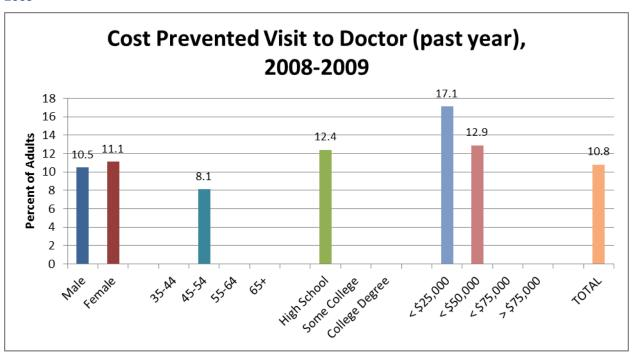
Source: 2008-2009 NYS Expanded Behavioral Risk Factor Surveillance System Data as of 2010

G 31. Adults with Regular Health Care Provider, Broome County, NY, 2008-2009

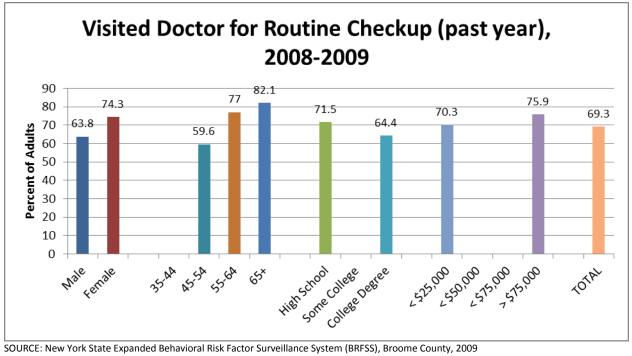


SOURCE: New York State Expanded Behavioral Risk Factor Surveillance System (BRFSS), Broome County, 2009

G 32. Cost Prevented Visit to Doctor within the Past Year among Adults, Broome County, NY, 2008-2009

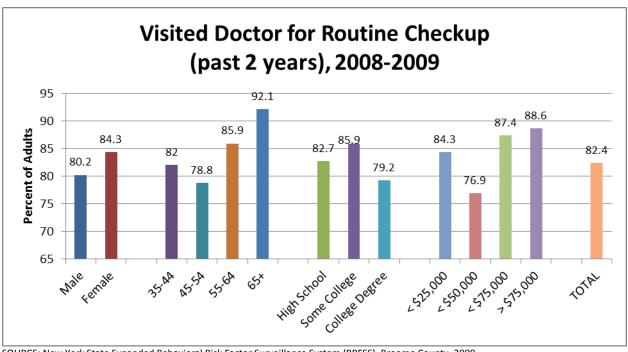


G 33. Visited a Doctor for Routine Checkup within the Past Year, Broome County, NY, 2008-2009

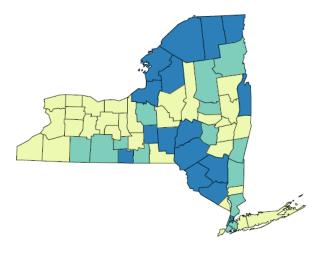


SOURCE: New York State Expanded Behavioral Risk Factor Surveillance System (BRFSS), Broome County, 2009

G 34. Visited a Doctor for Routine Checkup within Past Two Years, Broome County, NY, 2008-2009



G 35. Age-adjusted Percentage of Adults with Regular Health Care Provider, 2008-2009



Age-adjusted percentage of adults Counties Are Shaded Based On Quartile Distribution

0 - < 83.4 : Q1 83.4 - < 86.0 : Q2 86.0 + : Q3 & Q4

Source: 2008-2009 NYS Expanded Behavioral Risk Factor Surveillance System Data as of 2010

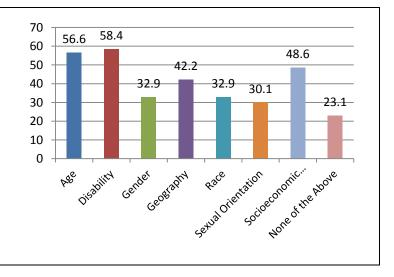
COMMUNITY ORGANIZATION SURVEY

G 36. What sector of the community do you represent?

	Frequency	Percent	Valid Percent	1.8 _ 1.2
Community-based Organizations	45	26.0	26.8	5.4 3
Healthcare Delivery System	42	24.3	25.0	7.1 26.8
Other Governmental Agencies	32	18.5	19.0	10.7
Governmental Public Health	18	10.4	10.7	19 25
Academia	12	6.9	7.1	19 25
Policymakers or Elected Officials	9	5.2	5.4	■ Community-based Organizations
Non-governmental Public Health	5	2.9	3.0	■ Healthcare Delivery System
Media	3	1.7	1.8	Other Governmental AgenciesGovernmental Public Health
Employers, Businesses, or Unions	2	1.2	1.2	■ Academia
Total	168	97.1	100.0	■ Policymakers or Elected Officials
Missing	5	2.9		■ Non-governmental Public Health ■ Media
TOTAL	173	100.0		■ Employers, Businesses, or Unions

G 37. Does your organization serve any of the following vulnerable populations? My organization serves persons at risk based on ...

	N	%
Age	98	56.6
Disability	101	58.4
Gender	57	32.9
Geography (e.g., rural)	73	42.2
Race	57	32.9
Sexual Orientation	52	30.1
Socioeconomic Status	84	48.6
None of the Above	40	23.1



G 38. Survey Respondent's Organizational Role by Sector

	Admin	istrator		port aff		t Care vider	Fac	ulty	Employee Elected Official			
	N	%	Ν	%	Ν	%	N	%	N	%	Ν	%
Healthcare Delivery System	28	66.7	1	2.4	6	14.3	1	2.4	5	11.9	1	2.4
Employers, Businesses, or Unions	2	100.0										
Media	3	100.0										
Academia	7	58.3			1	8.3	3	25.0			1	8.3
Community- based Organizations	37	82.2	3	6.7	1	2.2			3	6.7	1	2.2
Governmental Public Health	11	61.1	1	5.6	1	5.6	1	5.6	4	22.2		
Non- governmental Public Health	4	80.0					1	20.0				
Other Governmental Agencies	23	71.9	3	9.4					4	12.5	2	6.3
Policy Makers or Elected Officials	3	33.3									6	66.7
	118	70.2	8	4.8	9	5.4	6	3.6	16	9.5	11	6.5

G 39. In thinking about the mission of your organization, how important is the goal to improve the health of people who live in Broome County?

	N	%	4.8 2.1	
Extremely Important	75	51.4	4.6	■ Extremely Important
Very Important	45	30.8	11	■ Very Important
Moderately Important	16	11.0	F1 A	■ Moderately Importan
Slightly Important	7	4.8	30.8	■ Slightly Important
Not Important At All	3	2.1		■ Not Important At All
TOTAL	144	100.0		,

	• •	ns (either new or prove the health	relevant recent	ese do you have data (within the ears) or data could be shared?
	N	%	N	%
Racial or ethnic minorities	79	60.3	23	31.9
Older individuals	89	65.9	37	51.4
Infants or children	84	64.1	31	43.1
People from low income groups	112	82.4	35	48.6
People with disabilities	104	76.5	34	47.2
People who live in rural areas	84	65.1	25	34.7
Uninsured or underinsured	82	62.1	26	36.1
Veterans and military families	49	40.5	6	8.3

G 40. In thinking about the mission of your organization, how important is promoting a healthy and safe environment?

	N	%	0.7	
Extremely Important	71	51.1	€.5 Extremely Im	portant
Very Important	42	30.2	11.5 Very Importa	nt
Moderately Important	16	11.5	■ Moderately I	mportant
Slightly Important	9	6.5	51.1 Slightly Impo	rtant
Not Important At All	1	0.7	■ Not Importar	nt At All
TOTAL	139	100.0		

	currently actions (eit	• .	For which of these do you have relevant recent data (within the last three years) or data summaries that could be shared?		
	N % N			%	
Outdoor air quality	28	21.5	2	6.5	
Water quality	34	26.4	11	35.5	
Built environment	52	40.3	12	38.7	
Injuries, violence or occupational health	71	54.2	24	77.4	

G 41. In thinking about the mission of your organization, how important is preventing chronic diseases
such as heart disease, diabetes, and stroke?

	N	%
Extremely Important	48	36.9
Very Important	33	25.4
Moderately Important	18	13.8
Slightly Important	14	10.8
Not Important At All	17	13.1
TOTAL	130	100.0

	Is your org currently t actions (eit ongoin	her new or	For which of these do you have relevant recent data (within the last three years) or data summaries that could be shared?		
	Z	%	N	%	
Decrease obesity in children	52	42.6	12	37.5	
Decrease obesity in adults	53	45.7	11	34.4	
Reduce tobacco use	62	51.7	14	43.8	
Limit exposure to secondhand smoke	55	45.8	9	28.1	
Improve care for managing chronic diseases	58	47.9	22	68.8	

If you are working in the area of chronic disease, please indicate whether you are currently taking action or if you have relevant recent data for each of the conditions listed.

	Currently Ta	aking Action	Relevant Recent Data		
	N	%	N	%	
Asthma	18	81.8	8	36.4	
Cancer	16	80.0	8	40.0	
Diabetes	29	87.9	8	24.2	
Heart Disease	28	87.5	8	25.0	
Stroke	12	70.6	7	41.2	

G 42. In thinking about the mission of your organization, how important is preventing infectious diseases such as Human Immunodeficiency Virus (HIV), Sexually Transmitted Diseases (STDs), diseases that can be prevented with vaccines or diseases that people get in healthcare settings?

	N	%
Extremely Important	36	28.3
Very Important	34	26.8
Moderately Important	11	8.7
Slightly Important	18	14.2
Not Important At All	28	22.0
TOTAL	127	100.0

	Is your organization currently taking any actions (either new or ongoing) to prevent For which of these do you have relevant recent data (within the last three years) or data summaries that could be shared			data (within the ears) or data
	N	%	N	%
Human Immunodeficiency Virus (HIV)	35	29.9	10	50.0
Sexually Transmitted Diseases (STDs)	36	31.3	7	35.0
Diseases that can be prevented by vaccines	48	41.0	14	70.0
Diseases that people get in healthcare settings	38	32.5	11	55.0

G 43. In thinking about the mission of your organization, how important is promoting the health of women, infants, and children?

	N	%
Extremely Important	42	33.9
Very Important	34	27.4
Moderately Important	17	13.7
Slightly Important	16	12.9
Not Important At All	15	12.1
TOTAL	124	100.0

	taking any action or ongoing) to	ation currently ons (either new o improve the h of	relevant recent last three ye	For which of these do you have relevant recent data (within the last three years) or data summaries that could be shared?		
	N	%	N	%		
Mothers	56	50.0	13	59.1		
Infants	48	43.2	14	63.6		
Young children	65	56.5	18	81.8		
Individuals who want to have children	34	31.2	9	40.9		

G 44. In thinking about the mission of your organization, how important is promoting mental health and preventing substance abuse?

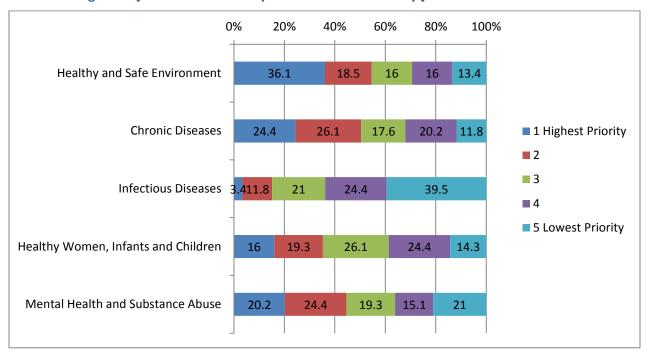
	N	%
Extremely Important	42	34.7
Very Important	32	26.4
Moderately Important	20	16.5
Slightly Important	14	11.6
Not Important At All	13	10.7
TOTAL	121	100.0

	Is your organization currently taking any actions (either new or ongoing) to For which of these do you have relevant recent data (within the last three years) or data summaries that could be shared			
	N	%	N	%
Promote well-being	88	75.9	15	62.5
Prevent substance abuse	58	51.3	12	50.0
Prevent mental, emotional, or behavioral problems	67	59.3	11	45.8
Improve how mental health services are coordinated	52	46.8	10	41.7
Address the mental health needs of veterans and their families	30	28.6	5	20.8

G 45. In thinking about the health needs of Broome County residents ... How would you rank the five priority areas that have been identified by the New York State Department of Health in the 2013-2017 Prevention Agenda? [1 = HIGHEST Priority and 5 = LOWEST Priority]

		RANKING					Average				
		1		2		3		4		5	Average Rating
	N	%	N	%	N	%	N	%	Ν	%	Katilig
Healthy and Safe Environment	43	36.1	22	18.5	19	16.0	19	16.0	16	13.4	2.52
Chronic Diseases	29	24.4	31	26.1	21	17.6	24	20.2	14	11.8	2.69
Infectious Diseases	4	3.4	14	11.8	25	21.0	29	24.4	47	39.5	3.85
Healthy Women, Infants and Children	19	16.0	23	19.3	31	26.1	29	24.4	17	14.3	3.02
Mental Health and Substance Abuse	24	20.2	29	24.4	23	19.3	18	15.1	25	21.0	2.92

In thinking about the health needs of Broome County residents ... How would you rank the five priority areas that have been identified by the New York State Department of Health in the 2013-2017 Prevention Agenda? [1 = HIGHEST Priority and 5 = LOWEST Priority]



COMMUNITY SURVEY

G 46. What is your gender?

	FREQUENCY	PERCENT			
Female	473	74.1	25.9		■ Female
Male	165	25.9		74.1	■ Male
TOTAL	638	100.0			

G 47. What is your age? [grouped by 10-year increments]

	FREQUENCY	PERCENT		■ Less than 20
Less than 20	5	8.		■ 20 to 29
20 to 29	73	11.8	21.8	
30 to 39	81	13.1		■ 30 to 39
40 to 49	80	12.9	12.9 15.5	■ 40 to 49
50 to 59	135	21.8	13.1	■ 50 to 59
60 to 69	96	15.5	11.8 9.7	■ 60 to 69
70 to 79	90	14.5	9.7	■ 70 to 79
80 or older	60	9.7	0.8	
TOTAL	620	100.0		■ 80 or older

G 48. What is your race?

	FREQUENCY	PERCENT	2.9 ² . 1 .1	■White
White	569	92.8	2.92.2.1	
Black/African American	18	2.9		■ Black/African American
Asian	13	2.1	02.0	■ Asian
More than one race	13	2.1	92.8	■ More than one race
TOTAL	613	100.0		

G 49. Are you of Hispanic or Latino origin or descent?

	FREQUENCY	PERCENT	95.6	
Hispanic	26	4.4		■ Hispanic
Non-Hispanic	562	95.6		■ Non-Hispanic
TOTAL	588	100.0	4.4	

G 50. What language do you mainly speak at home?

	FREQUENCY	PERCENT	1.61.1	
English	619	97.3		■ English
Spanish	10	1.6		■ Spanish
Other	7	1.1	97.3	Other
TOTAL	636	100.0		

G 51. Are you now married, widowed, divorced, separated, or never married?

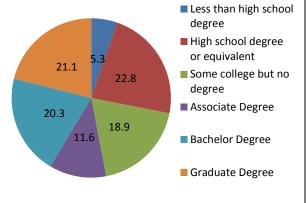
	FREQUENCY	PERCENT
Married	313	48.8
Widowed	97	15.1
Divorced	95	14.8
Separated	10	1.6
Never Married	126	19.7
TOTAL	641	100.0

G 52. What is your approximate average household income?

	FREQUENCY	PERCENT		
\$0-\$24,999	159	26.0	1.1	\$0-\$24,999
\$25,000-\$49,999	125	20.5	1.6	\$25,000-\$49,999
\$50,000-\$74,999	98	16.0	1.1 \\ 13.4	■ \$50,000-\$74,999
\$75,000-\$99,999	66	10.8	2.6	\$75,000-\$99,999
\$100,000-\$124,999	41	6.7	6.7	\$100,000-\$124,999
\$125,000-\$149,999	16	2.6		\$125,000-\$149,999
\$150,000-\$174,999	7	1.1	10.8	\$150,000-\$174,999
\$175,000-\$199,999	10	1.6		■ \$175,000-\$199,999
\$200,000 and up	7	1.1	16	■ \$200,000 and up
Prefer not to answer	82	13.4		■ Prefer not to answer
TOTAL	611	100.0		

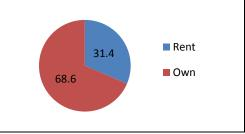
G 53. What is the highest level of school you have completed or the highest degree you have received?

	FREQUENCY	PERCENT	
Less than high school degree	34	5.3	
High school degree or equivalent	146	22.8	
Some college but no degree	121	18.9	
Associate Degree	74	11.6	
Bachelor Degree	130	20.3	
Graduate Degree	135	21.1	
TOTAL	640	100.0	



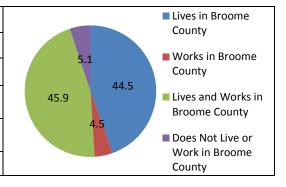
G 54. Do you rent or own the place you live?

	FREQUENCY	PERCENT
Rent	187	31.4
Own	409	68.6
TOTAL	596	100.0



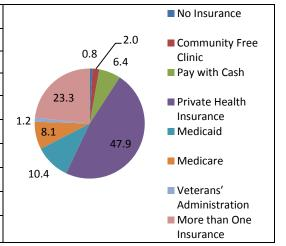
G 55. Do you live or work in Broome County?

	FREQUENCY	PERCENT
Lives in Broome County	297	44.5
Works in Broome County	30	4.5
Lives and Works in Broome County	306	45.9
Does Not Live or Work in Broome County	34	5.1
TOTAL	667	100.0



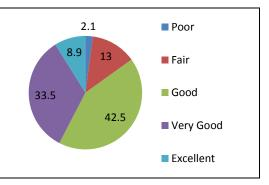
G 56. How do you pay for your health care?

	FREQUENCY	PERCENT
No Insurance	5	0.8
Community Free Clinic	13	2.0
Pay with Cash	41	6.4
Private Health Insurance	309	47.9
Medicaid	67	10.4
Medicare	52	8.1
Veterans' Administration	8	1.2
More than One Insurance	150	23.3
TOTAL	624	100.0



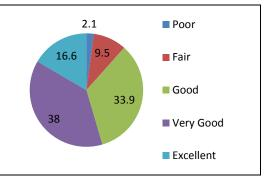
G 57. In general how would you rate your overall physical health?

	FREQUENCY	PERCENT
Poor	14	2.1
Fair	87	13.0
Good	285	42.5
Very Good	225	33.5
Excellent	60	8.9
TOTAL	671	100.0



G 58. In general, how would you rate your overall mental or emotional health?

	FREQUENCY	PERCENT
Poor	13	2.1
Fair	60	9.5
Good	215	33.9
Very Good	241	38.0
Excellent	105	16.6
TOTAL	671	100.0



G 59. In the past year, have you used medical, dental, or mental healthcare services in Broome County?

	FREQUENCY	PERCENT	0.3	■ Yes
Yes	577	91.0	8.7	_ 103
No	55	8.7		■ No
Don't Know / Not Sure	2	0.3	91	■ Don't Know /
TOTAL	634	100.0		Not Sure

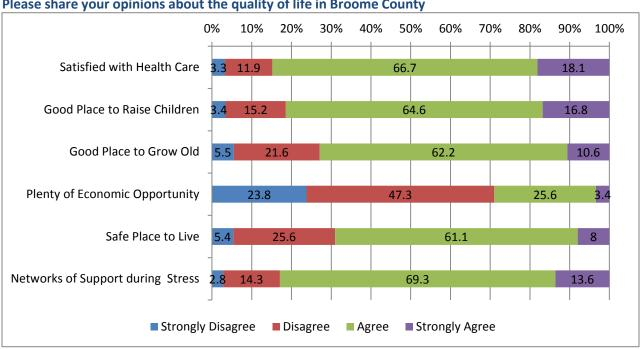
G 60. In the past year, have you needed medical, dental, or mental healthcare services but you were not able to receive the care you needed?

	FREQUENCY	PERCENT	2.5	■ Yes
Yes	96	15.9	15.9	- 103
No	493	81.6		■ No
Don't Know / Not Sure	15	2.5	81.6	■ Don't Know /
TOTAL	634	100.0		Not Sure

G 61. Please share your opinions about the quality of life in Broome County

	Strongly Disagree		Disa	gree	Ag	ree		ngly ree	Total
	N	%	N	%	N	%	N	%	N
I am satisfied with the health care that I receive in									
Broome County. (Consider health care options,	22	3.3	78	11.9	439	66.7	119	18.1	658
access, cost, availability, and quality)									
Broome County is a good place to raise children.									
(Consider availability and quality of schools, day	22	3.4	99	15.2	420	64.6	109	16.8	650
care, after school programs, and recreation)									
Broome County is a good place to grow old.									
(Consider elder-friendly housing,									
access/transportation to medical services, elder	36	5.5	140	21.6	404	62.2	69	10.6	649
day care, social support for the elderly living alone,									
and meals on wheels)									
There is plenty of economic opportunity in									
Broome County. (Consider availability and quality	156	23.8	310	47.3	168	25.6	22	3.4	656
of jobs, job training/higher education									
opportunities, and affordable housing)									
Broome County is a safe place to live. (Consider									
safety at home, in the workplace, in schools, at	35	5.4	167	25.6	399	61.1	52	8.0	653
playgrounds, parks, and shopping centers;									
walkable environment)									
There are networks of support for individuals and									
families during times of stress and need in Broome									
County. (Examples include neighbors, support	18	2.8	91	14.3	442	69.3	87	13.6	638
groups, faith community outreach, agencies,									
organizations, and providers)									

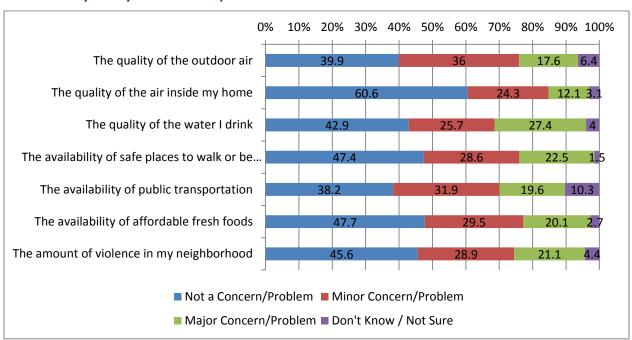
Please share your opinions about the quality of life in Broome County



G 62. In thinking about having a safe and healthy place to live and work, which of the following are concerns for you or you think are a problem?

	Not a Concern/Problem			nor /Problem		Major Concern/Problem		on't ow / Sure	Total
	N	%	N	%	N	%	N	%	N
The quality of the outdoor air	260	39.9	235	36.0	115	17.6	42	6.4	652
The quality of the air inside my home	397	60.6	159	24.3	79	12.1	20	3.1	655
The quality of the water I drink	279	42.9	167	25.7	178	27.4	26	4.0	650
The availability of safe places to walk or be physically active	310	47.4	187	28.6	147	22.5	10	1.5	654
The availability of public transportation	248	38.2	207	31.9	127	19.6	67	10.3	649
The availability of affordable fresh foods	314	47.7	194	29.5	132	20.1	18	2.7	658
The amount of violence in my neighborhood	298	45.6	189	28.9	138	21.1	29	4.4	654

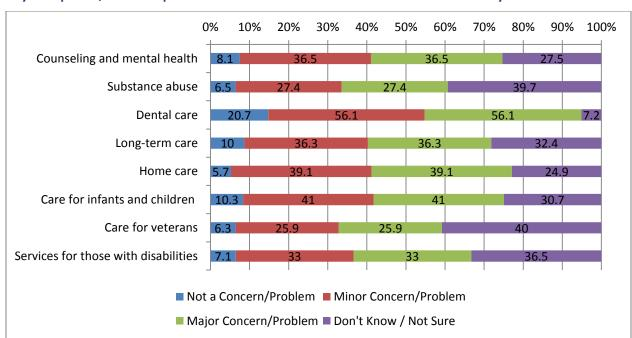
In thinking about having a safe and healthy place to live and work, which of the following are concerns for you or you think are a problem?



G 63. In your opinion, how adequate are the health services available in our community?

	Not a Concern/Problem		Mi Concern,		Ma Concern,	Don't Know / Not Sure		Total	
	N	%	N	%	N	%	N	%	N
Counseling and mental health	52	8.1	235	36.5	179	36.5	177	27.5	643
Substance abuse	39	6.5	164	27.4	158	27.4	238	39.7	599
Dental care	133	20.7	361	56.1	103	56.1	46	7.2	643
Long-term care	61	10.0	221	36.3	129	36.3	197	32.4	608
Home care	59	5.7	238	39.1	99	39.1	212	24.9	608
Care for infants and children	65	10.3	259	41.0	114	41.0	194	30.7	632
Care for veterans	40	6.3	164	25.9	175	25.9	253	40.0	632
Services for those with disabilities	45	7.1	209	33.0	148	33.0	231	36.5	633

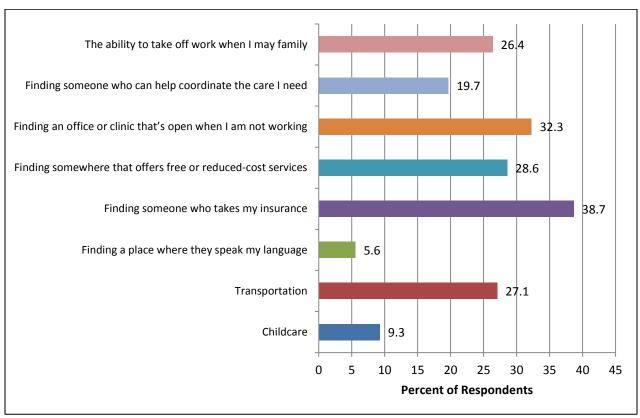
In your opinion, how adequate are the health services available in our community?



G 64. If you needed or used medical, dental, or mental healthcare services in the past year, which of the following was/were a problem? [Check all that apply]

	N	%
Childcare	25	9.3
Transportation	73	27.1
Finding a place where they speak my language	15	5.6
Finding someone who takes my insurance	104	38.7
Finding somewhere that offers free or reduced-cost services	77	28.6
Finding an office or clinic that's open when I am not working	87	32.3
Finding someone who can help coordinate the care I need	53	19.7
The ability to take off work when I may family	71	26.4

If you needed or used medical, dental, or mental healthcare services in the past year, which of the following was/were a problem? [Check all that apply]



G 65. In your opinion, how important are these health issues to you?

	Very Important		Somewhat Important		Not Important		Don't Know / Not Sure		Total
	N	%	N	%	N	%	N	%	N
Obesity	367	58.1	185	29.3	71	11.2	9	1.4	632
Chronic Diseases (such as cancer, stroke, heart disease, and diabetes)	483	75.5	120	18.8	25	3.9	12	1.9	640
Sexually Transmitted Infections and HIV/AIDS	272	42.8	152	23.9	169	26.6	43	6.8	636
Substance Abuse	299	47.1	155	24.4	143	22.5	38	6.0	635
Anxiety or Depression	314	51.9	197	32.6	74	12.2	20	3.3	605
Suicide	276	46.4	134	22.5	144	24.2	41	6.9	595
Healthy Mothers and Babies	417	66.4	104	16.6	63	10.0	44	7.0	628
Active Healthy Lifestyles	435	68.7	151	23.9	32	5.1	15	2.4	633
Reduce Tobacco Use	354	56.3	142	22.6	104	16.5	29	4.6	629
Exposure to Secondhand Smoke	381	60.6	152	24.2	81	12.9	15	2.4	629

